#### **BOARD OF COMMISSIONERS**

AGENDA

### CALL TO ORDER – Sheriff John Fuson

### <u>PLEDGE OF ALLEGIANCE</u> – Commissioner Rashidah Leverett

**INVOCATION** – Chaplain Joe Creek

### ROLL CALL

#### **PRESENTATION**

1. Proclamation for Lieutenant Commander Julius Bratton

#### ZONING RESOLUTIONS

CZ-26-2022 Application of Hunter Winn, Vernon Weakley from R-1 to R-4

#### **RESOLUTIONS**

23-1-1*	Resolution of Montgomery County Government to Apply for and Participate in the Community Development Block Grant (CDBG) Program Addressing Food Insecurity in Montgomery County, Tennessee
23-1-2*	Resolution Authorizing the Application for a Tennessee Hospitality Recovery Fund Grant from Tennessee Department of Tourist Development for Clarksville Montgomery County Tourist Commission
23-1-3*	Resolution Authorizing TDOT Assistance in Construction and Completion of a Dedicated Road to the LG Chem Site Known as Battery Way
23-1-4*	Resolution Amending Resolution 22-11-7 to Add an Additional Seventy-Five Thousand Dollars (\$75,000) to the Three Hundred Fifty Thousand Dollars (\$350,000) Previously Approved to the Budget of the Montgomery County Highway Department for Engineering Funds Needed for Excell/Hwy 12 Service
Adoption:	*Commission Minutes dated December 12, 2022 *County Clerk's Report and Notary List *Nominating Committee Nominations *County Mayor Nominations

\*County Mayor Appointments

### **CONSENT AGENDA**

\*All items in this portion of the agenda are considered to be routine and non-controversial by the County Commission and may be approved by one motion; however, a member of the County Commission may request that an item be removed for separate consideration.

#### **<u>RESOLUTIONS</u>** (Pulled from consent agenda after Informal Commission meeting)

**23-1-5** Resolution Amending the Budget of the Montgomery County General Fund for the Purpose of Contracting a Private Security Firm at Veterans Plaza

#### MUST SUSPEND RULES

**23-1-6** Resolution to Amend the Fiscal Year 2023 Drug Control Fund Budget for the Purchase of a Patrol Service Canine

#### **UNFINISHED BUSINESS**

#### **REPORTS FILED**

- 1. Building & Codes Monthly Reports
- 2. Accounts & Budgets Monthly Reports
- 3. Trustee's Monthly Reports

#### **ANNOUNCEMENTS**

Reminder - The Mayor's Power Breakfast is 7:30 a.m. tomorrow, Tuesday, January 10<sup>th</sup>, at the Wilma Rudolph Event Center. If you previously replied to attend, your name will be at the registration table.

Today is National Law Enforcement Appreciation Day. We would like to thank all law enforcement for everything they do to serve and protect us.

<u>ADJOURN</u> – Sheriff Fuson

# **MONTGOMERY COUNTY GOVERNMENT**



PROCLAMATION

# **By The County Mayor**

- WHEREAS, we are here today to express special recognition to Julius "Whiskers" Bratton and to honor him for his distinguished career as a Lead Solo member of the United States Navy Blue Angels; and
- WHEREAS, Julius Bratton is a native of Woodlawn, Tennessee and graduated from Northwest High School in 2007; and
- WHEREAS, Julius attended the United States Naval Academy in Annapolis, Maryland, graduated with a Bachelor of Science Degree in Oceanography in 2011, and was commissioned as an Ensign in the United States Navy; and
- WHEREAS. Julius completed a deployment aboard USS Dwight D. Eisenhower and flew in support of Operation Inherent Resolve; and
- WHEREAS, Lieutenant Commander Julius Bratton joined the Blue Angels in September 2019. He has accumulated more than 2,000 flight hours and has 207 carrier arrested landings. His decorations include a Strike Flight Air Medal, three Navy and Marine Corps Achievement Medals, and various other unit and personal awards; and
- WHEREAS, it is the mission of the Blue Angels to showcase the teamwork and professionalism of the United States Navy and Marine Corps through flight demonstrations and community outreach while inspiring a culture of excellence and service to country; and
- WHEREAS, LCDR Julius "Whiskers" Bratton, #5 - Lead Solo – Operations Officer U.S. Navy Blue Angels is recognized as a member of this elite group of servicemen and women, and we are proud to have him call Montgomery County, Tennessee home.

NOW, THEREFORE, I, WES GOLDEN, Mayor of Montgomery County, Tennessee, and on behalf of the Board of County Commissioners and the citizens of this great community, do hereby acknowledge and recognize LCDR Julius Bratton of the United States Navy for his hard work, dedication and success as a member of the Blue Angels!

**County Mayor** 

#### CZ-26-2022

#### RESOLUTION OF THE MONTGOMERY COUNTY BOARD OF COMMISSIONERS AMENDING THE ZONE CLASSIFICATION OF THE PROPERTY OF HUNTER WINN VERNON WEAKLEY

WHEREAS, an application for a zone change from R-1 Single-Family Residential District to R-4 Multiple-

Family Residential District has been submitted by Hunter Winn Vernon Weakley and

WHEREAS, said property is identified as County Tax Map 044, parcel 071.01, containing 18.31 +/- acres, situated in Civil District 13, located A property fronting on the N. Liberty Church Rd. 545 +/- feet south of the N. Liberty Church Rd. & Sunshine Dr. intersection & also fronting on the south terminus of Craig Dr.; and

WHEREAS, said property is described as follows:

"SEE EXHIBIT A"

WHEREAS, the Planning Commission staff recommends DISAPPROVAL and the Regional Planning Commission recommends APPROVAL of said application.

NOW, THEREFORE, BE IT RESOLVED by the Montgomery County Board of County Commissioners assembled in regular session on this 9th day of January, 2023, that the zone classification of the property of Hunter Winn Vernon Weakley from R-1 to R-4 is hereby approved.

Duly passed and approved this 9th day of January, 2023.

3.	All the a	
Sponsor_	4,00)	
Commissioner _	IPA M	-
Approved _		
	County Mayor	
	/	

Attested: \_\_\_\_\_ County Clerk

#### "EXHIBIT A"

Beginning at an old iron pin (TN SPCS NAD8J N: 816640.25, E: 1545969.53) in the western right-of-way margin of North Liberty Church Road; thence leaving said right-of-way margin along the Vicente Ramirez Property (recorded in volume 1849, page 2045) for the next three calls as follows: North 80 Degrees 48 Minutes 45 Seconds West 341.35 feet to an old iron pin; thence North 05 Degrees 41 Minutes 55 Seconds East 81.94 feet to an old iron pin: thence North 80 Degrees 02 Minutes 21 Seconds West 347.07 feet to an old iron pin: thence along the Elizabeth Obringer Property (recorded in volume 1759, page 1931) for the next five calls as follows: North 05 Degrees 40 Minutes 32 Seconds East 165.46 feet to an existing concrete monument; thence North 82 Degrees 45 Minutes 16 Seconds West 219.91 feet to an old iron pin: thence North 82 Degrees 27 Minutes 05 Seconds West 131.91 feet to an old iron pin; thence South 05 Degrees 37 Minutes 51 Seconds West 247.60 feet to an old iron pin; thence South 82 Degrees 41 Minutes 40 Seconds East 352.08 feet to an old iron pin; thence along the Vicente Ramirez Property (recorded in volume 1849, page 2045) for the next two calls as follows: South 79 Degrees 59 Minutes 22 Seconds East 221.52 feet Io an old iron pin; thence South 10 Degrees 18 Minutes 40 Seconds West 14.74 feet to an old iron pin: thence along the Lance Jackson Property (recorded in volume 1868, page 2559) for the next three calls as follows: North 81 Degrees 20 Minutes 47 Seconds West 220.45 feet to an existing concrete monument; thence North 82 Degrees 34 Minutes 23 Seconds West 816.77 feet to an old iron pin: thence South 12 Degrees 07 Minutes 11 Seconds East 411.91 feet to an old iron pin; thence along the Paul Howard Waters Property (recorded in volume 531, page 1439) for the next two calls as follows: North 82 Degrees 00 Minutes 43 Seconds West 664.25 feet to an existing concrete monument; thence North 06 Degrees 35 Minutes 39 Seconds East 727.54 feet to an old iron pin; thence along the Belle Forest Subdivision (recorded in plat book 12, page 170) South 82 Degrees 04 Minutes 11 Seconds East 1073.05 feet to an old iron pin: thence along the Liberty Church of Clarksville Property (volume 922, page 1494) South 82 Degrees 09 Minutes 15 Seconds East 919.14 feet to a new iron pin; thence along the Tina I. Long Property (recorded in volume 1950, page 153) for the next three calls as follows: South 21 Degrees 05 Minutes 47 Seconds West 155.00 feet to a new iron pin: thence South 82 Degrees 09 Minutes 13 Seconds East 141.49 feet to a new iron pin: thence South 20 Degrees 58 Minutes 47 Seconds West 136.19 feet to a new iron pin, said iron pin being located in the west right-of-way margin of North Liberty Church Road; thence along said right- of-way margin with a curve turning to the left with an arc length:,1.h of 56.93 feet with a radius of 800.00 feet, with a chord bearing of South 32 Degrees 25 Minutes 18 Seconds West, with fl chord length of 56.92 feet to the point of beginning and containing an area of 18.31 acres

#### **COUNTY ZONING ACTIONS**

The following case(s) will be considered for final action at the formal session of the Board of County Commissioners meeting on: Monday, January 9, 2023. The public hearing will be held on: Tuesday, January 3, 2023.

CASE NUMBER: CZ-26-2022 Applicant: Hunter Winn Vernon Weakley

Location: A property fronting on the N. Liberty Church Rd. 545 +/- feet south of the N. Liberty Church Rd. & Sunshine Dr. intersection & also fronting on the south terminus of Craig Dr.

Request:R-1 Single-Family Residential DistricttoR-4 Multiple-Family Residential DistrictCounty Commission District:11STAFF RECOMMENDATION:DISAPPROVALPLANNING COMMISSION RECOMMENDATION:APPROVAL

# <u>CLARKSVILLE-MONTGOMERY COUNTY REGIONAL PLANNING</u> <u>STAFF REVIEW - ZONING</u>

**<u>RPC MEETING DATE</u>** <u>12/27/2022</u>

**CASE NUMBER:** <u>CZ</u> - <u>26</u> - <u>2022</u>

NAME OF APPLICANT: Hunter Winn

Vernon Weakley

**AGENT:** 

# **GENERAL INFORMATION**

TAX PLAT:	<u>044</u>	<b>PARCEL(S):</b> <u>071.01</u>	
ACREAGE TO BE REZONED:	<u>18.31 +/-</u>		
<b>PRESENT ZONING:</b>	<u>R-1</u>		
<b>PROPOSED ZONING:</b>	<u>R-4</u>		
EXTENSION OF ZONING CLASSIFICATION:	<u>NO</u>		
<b>PROPERTY LOCATION:</b>	<u>A property fronting on the N. L</u> <u>Church Rd. &amp; Sunshine Dr. int</u> <u>Dr.</u>		
CITY COUNCIL WARD:	COUNTY COMMISSI	ON DISTRICT: 11	CIVIL DISTRICT: 3

**DESCRIPTION OF PROPERTY:** <u>An irregular shaped tract with a single family structure onsite.</u>

APPLICANT'S STATEMENT Back of property coming off of Craig Dr./Appleton Dr. FOR PROPOSED USE:

**GROWTH PLAN AREA:** 

UGB

PLANNING AREA: Lafayette

**PREVIOUS ZONING HISTORY:** 

# **CLARKSVILLE-MONTGOMERY COUNTY REGIONAL PLANNING**

**STAFF REVIEW - ZONING** 

DEPA FIRE DEPARTMENT EMERGENCY MANAGEMENT SHERIFFS DEPT. DIV. OF GROUND WATER HOUSING AUTHORITY COMMON DESIGN REVIEW BOARD GAS & WATER DEPT. (DIGITAL ONLY) CUMBERLAND HTS U/D (DIGITAL ONLY) CUNNINGHAM U/D (DIGITAL ONLY) EAST MONT. U/D (DIGITAL ONLY) A CITY ENGINEER/UTILITY DISTRICT:	Image: Approximate and they had no concerns.     Image: Approximate and they had no concerns.
2. STREET DEPARTMENT/ COUNTY HIGHWAY DEPARTMENT:	Comments received from department and they had no concerns.
3. DRAINAGE COMMENTS:	Comments received from department and they had no concerns.
4. CDE/CEMC:	No Comment(s) Received
5. FIRE DEPT/EMERGENCY MGT.:	Comments received from department and they had no concerns.
6. POLICE DEPT/SHERIFF'S OFFICE:	No Comment(s) Received
7. CITY BUILDING DEPARTMENT/ COUNTY BUILDING DEPARTMENT:	Comments received from department and they had no concerns.
8. SCHOOL SYSTEM: ELEMENTARY: LIBERTY MIDDLE SCHOOL: NEW PROVIDENCE HIGH SCHOOL: NORTHWEST	Liberty Elementary is at 98% capacity and has 5 portables and new Providence Middle is at 87% capacity and currently has 1 portable classroom. Northwest High is at 90% capacity. This continued student growth necessitates additional action to address building capacity growth and school bus transportation needs in Mont. County. This development could add additional students & require additional infrastructure, funding & rezoning in order to achieve optimal capacity utilization throughout the District. This development falls within the parent transportation responsibility zone where no bus service is offered. This means sidewalks and crosswalks will need to be provided in the development for bike access and pedestrians and to sidewalks that lead to Northwest High.

9. FT. CAMPBELL:

# <u>CLARKSVILLE-MONTGOMERY COUNTY REGIONAL PLANNING</u> <u>STAFF REVIEW - ZONING</u>

# PLANNING STAFF'S STUDY AND RECOMMENDATION

CZ 26 2022

IMPACT OF PROPOSED USE ON<br/>SURROUNDING DEVELOPMENT:(R-4 Residential Zoning in the Unincorperated Area of Mont. County)Increased multi-family residential & high density single family residential density.

#### **INFRASTRUCTURE:**

WATER SOURCE: CITY

**SEWER SOURCE:** <u>CITY</u>

STREET/ROAD ACCESSIBILITY: N. Liberty Church Rd. & Craig Dr.

**DRAINAGE COMMENTS:** 

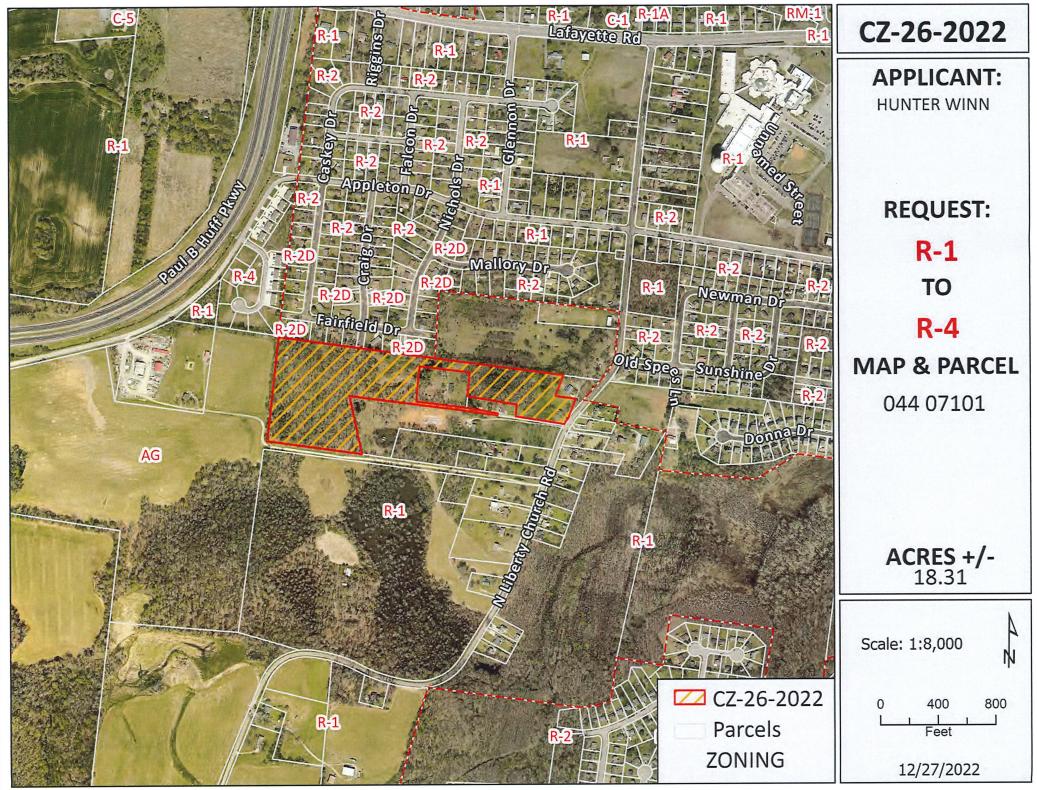
<b>RESIDENTIAL DEVELOPMENT</b>	APPLICANT'S ESTIMATES	HISTORICAL ESTIMATES
LOTS/UNITS:		219
POPULATION:		591

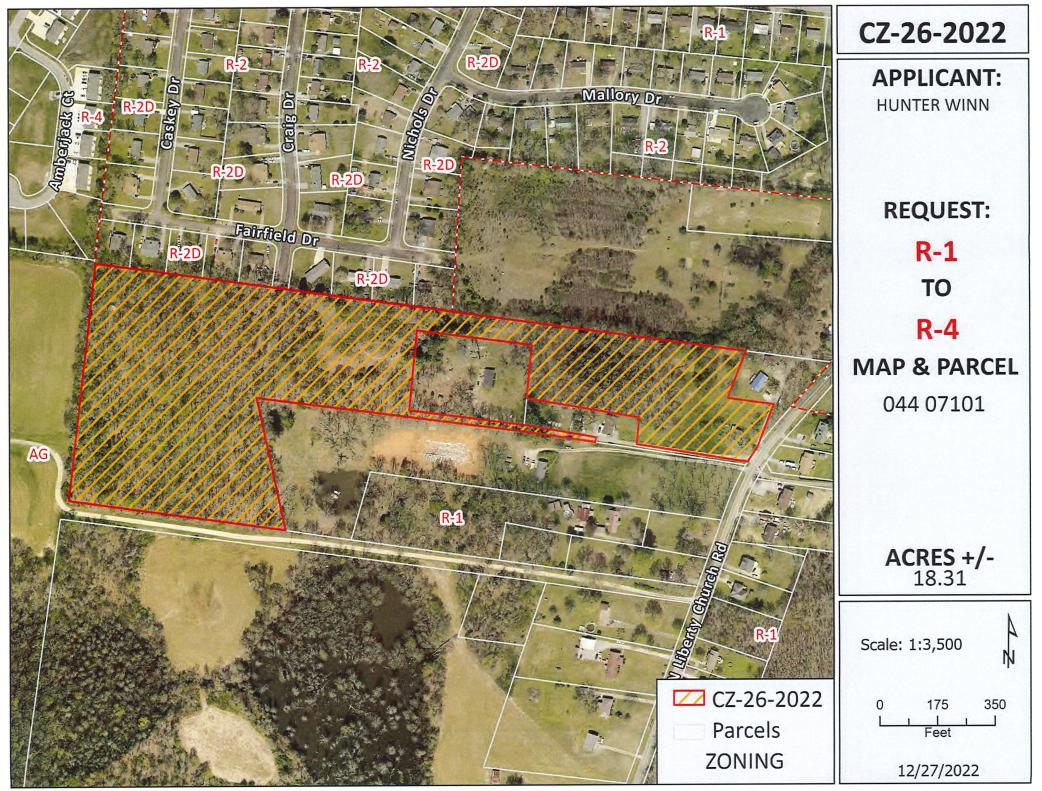
#### APPLICABLE LAND USE PLAN

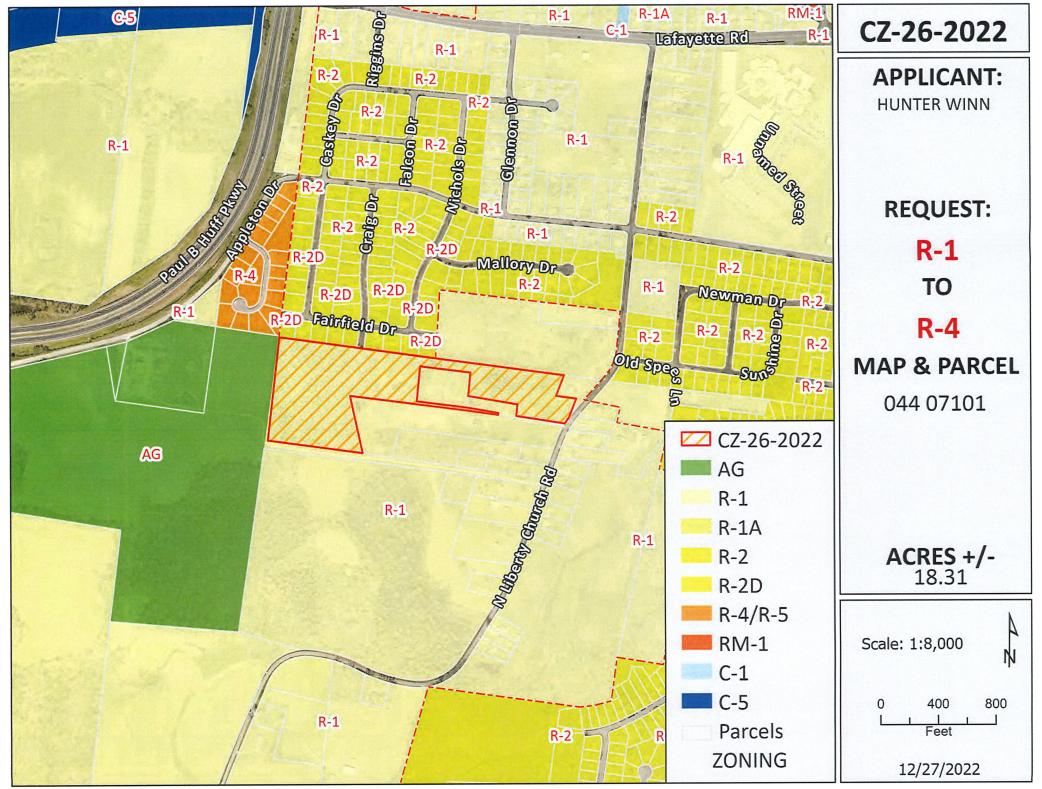
Lafayette Planning Area- This area experienced considerable residential growth in the decade of the 90's. There is room for expansion along the SR 374 corridor.

#### **STAFF RECOMMENDATION: DISAPPROVAL**

- 1. The proposed zoning request is inconsistent with the adopted Land Use Plan.
- 2. <u>The R-4 Residential District is out of character with the adjacent development pattern for the unincorperated area of Montgomery County.</u>
- 3. <u>Adequate infrastructure & no environmental issues have been identified as part of this request.</u>
- 4.







CASE NUMBER:	CZ 26	2022	MEETING DATE 12/27/2022		
APPLICANT:	Hunter Winn		Vernon Weakley		
PRESENT ZONI	NG R-1		PROPOSED ZONING R-4		
TAX PLAT #	044		<b>PARCEL</b> 071.01		
<b>GEN. LOCATION</b> A property fronting on the N. Liberty Church Rd. 545 +/- feet south of the N. Liberty Church Rd. & Sunshine Dr. intersection & also fronting on the south terminus of					
**************************************					
None received as of 8:30 A.M. on 12/27/2022 (A.L.)					

#### RESOLUTION OF MONTGOMERY COUNTY GOVERNMENT TO APPLY FOR AND PARTICIPATE IN THE COMMUNITY DEVELOPMENT BLOCK GRANT (CDBG) PROGRAM ADDRESSING FOOD INSECURITY IN MONTGOMERY COUNTY, TENNESSEE

WHEREAS, the federal government has made funds available for local governments to address food insecurity in their respective districts; and

WHEREAS, these funds will be administered through the Tennessee Department of Economic and Community Development in the form of a reimbursable grant to provide to local governments; and

WHEREAS, these funds will be used for the purpose of purchasing equipment and supplies needed to increase capacity with partner agencies; and

WHEREAS, no matching funds are required for this grant by Montgomery County Government; and

WHEREAS, Montgomery County Government would like to submit a grant application not to exceed five hundred thousand dollars (\$500,000).

**NOW THEREFORE BE IT RESOLVED** by the Montgomery County Board of Commissioners assembled on this 9<sup>th</sup> day of January 2023 that Montgomery County Government apply for and participate in the CDBG program in collaboration with partner agencies in Montgomery County for the purpose of addressing food insecurity issues in Montgomery County, Tennessee in an amount not to exceed five hundred thousand dollars (\$500,000).

Duly passed and approved this 9<sup>th</sup> day of January 2023.

Sponsor

Commissioner

Approved

**County Mayor** 

Attest

## RESOLUTION AUTHORIZING THE APPLICATION FOR A TENNESSEE HOSPITALITY RECOVERY FUND GRANT FROM TENNESSEE DEPARTMENT OF TOURIST DEVELOPMENT FOR CLARKSVILLE MONTGOMERY COUNTY TOURIST COMMISSION

WHEREAS, the Clarksville-Montgomery County Tourist Commission (Tourist Commission), as the community's Destination Marketing Organization, is eligible to apply for a \$188,641 grant from the Tennessee Department of Tourist Development for marketing to visitors; and

WHEREAS, the Tourist Commission agrees to the terms of the State of Tennessee's Grant Contract for the provision of "Tennessee Hospitality Recovery Fund – Tranche 2" that will be utilized during the 2022-2023 fiscal year; and

WHEREAS, the Tourist Commission's legally adopted Operating Budget for 2022-2023 included no expenses eligible for funding with the aforementioned grant.

**NOW, THEREFORE, BE IT RESOLVED** by Montgomery County Board of Commissioners assembled in Regular Session on the 9<sup>th</sup> day of January 2023, that the Commission hereby authorizes the Clarksville-Montgomery County Tourist Commission to accept Tennessee Hospitality Recovery Funds in the amount of \$188,641 and to use those funds for Advertising Expenses in their 2022-2023 budget.

Duly passed and approved this 9<sup>th</sup> day of January 2023.

	75.1
Sponsor	Milli-
Commissioner <u>Autumn</u>	RJ

Approved

**County Mayor** 

Attest \_\_\_\_\_

#### RESOLUTION AUTHORIZING TDOT ASSISTANCE IN CONSTRUCTION AND COMPLETION OF A DEDICATED ROAD TO THE LG CHEM SITE KNOWN AS BATTERY WAY

WHEREAS, Montgomery County, Tennessee, is vitally interested in the economic welfare of its citizens and wishes to provide the necessary leadership to enhance this area's capabilities for growth and development; and

WHEREAS, the provision of jobs to area citizens by local industry is both necessary and vital to the economic well-being of Montgomery County; and

WHEREAS, the Industrial Highway Act of 1959 authorizes the Tennessee Department of Transportation to contract with cities and counties for the construction of "Industrial Highways" to provide access to industrial areas and to facilitate the development and expansion of industry within the State of Tennessee; and

WHEREAS, LG Chem plans to construct a manufacturing facility in Montgomery County, Tennessee; and

WHEREAS, the construction of an industrial road will serve said proposed plant and other supporting industries and is necessary and vital to the successful completion of this project and the future economic well-being of this area; and

WHEREAS, the road will connect Industrial Boulevard and Charles Bell Road and will be dedicated to Montgomery County, Tennessee; and

WHEREAS, the Industrial Development Board will be required to pay for the civil and environmental engineering and inspections of the road while under construction; and

WHEREAS, Montgomery County will be responsible for all maintenance of the proposed industrial access roadway upon completion of this project.

**NOW, THEREFORE, BE IT RESOLVED** by Montgomery County, that a contract be entered into with the Tennessee Department of Transportation for assistance in construction and completion of the herein proposed industrial access highway under the provisions of the Industrial Highway Act of 1959.

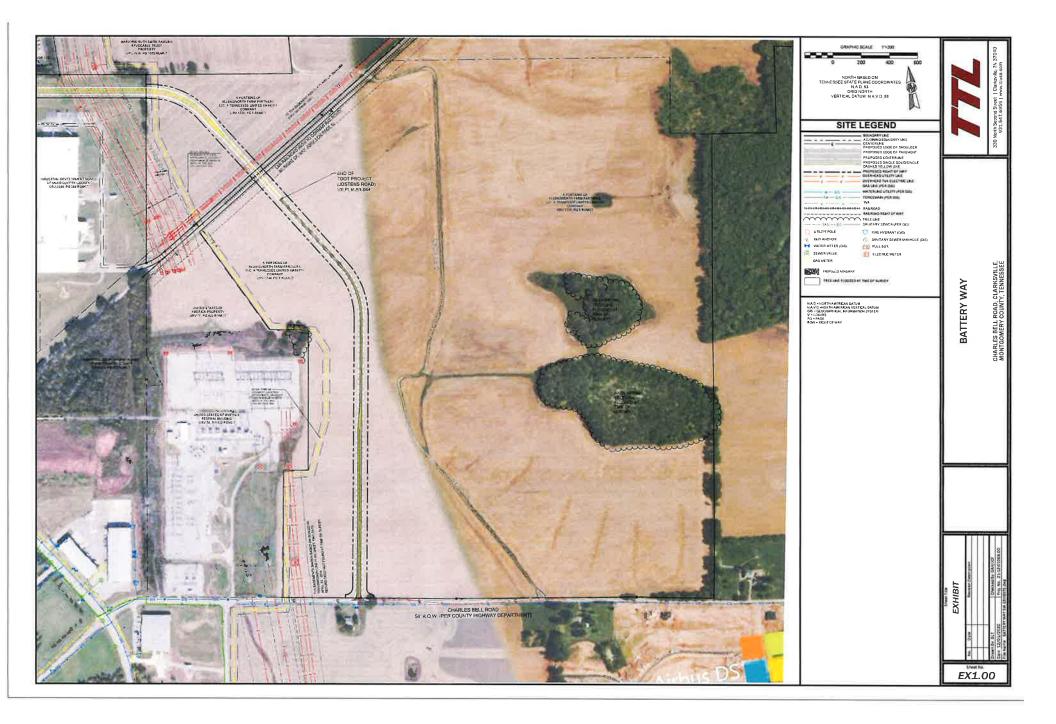
Duly passed and approved this 9th day of January 2023.

Sponso Commissioner

Approved \_

**County Mayor** 

Attested



#### RESOLUTION AMENDING RESOLUTION 22-11-7 TO ADD AN ADDITIONAL SEVENTY-FIVE THOUSAND DOLLARS (\$75,000) TO THE THREE HUNDRED FIFTY THOUSAND DOLLARS (\$350,000) PREVIOUSLY APPROVED TO THE BUDGET OF THE MONTGOMERY COUNTY HIGHWAY DEPARTMENT FOR ENGINEERING FUNDS NEEDED FOR EXCELL/ HWY 12 SERVICE

WHEREAS, the intersection of Highway 12, Excell Road, Hickory Point Road, and East Old Ashland City Road has become a major safety concern due to increased traffic amounts along these roads combined with poor intersection configuration and needs to be re-designed; and

WHEREAS, the Montgomery County Highway Department wishes to have this professional service completed as soon as possible; and

WHEREAS, an additional \$75,000 is needed, along with the original \$350,000 that was previously approved, to fund this service which includes complete design and Right of Way acquisition; and

WHEREAS, the additional funds would provide an alternate option for consideration to accommodate a potential development at the intersection; and

WHEREAS, this request is being made by the Montgomery County Highway Department.

**NOW, THEREFORE, BE IT RESOLVED** by the Montgomery County Board of Commissioners assembled in regular business session on this 9<sup>th</sup> day of January 2023, that Montgomery County Highway Department's Fiscal Year 2023 operating budget is hereby amended in the amount of an additional seventy-five thousand dollars (\$75,000) for the purpose of engineering fund for the Excell/Hwy 12 service.

Duly passed and approved this 9th day of January 2023.

Sponsor Commissioner

Approved

**County Mayor** 

Attested \_\_\_\_

#### COUNTY COMMISSION MINUTES FOR

#### DECEMBER 12, 2022

### SUBMITTED FOR APPROVAL JANUARY 9, 2023

#### BE IT REMEMBERED that the Board of Commissioners of Montgomery

County, Tennessee, met in regular session, on Monday, December 12, 2022, at 6:00 P.M. Present and presiding, the Hon. Wes Golden, County Mayor (Chairman). Also present, Lee Harrell, Chief of Staff, Teresa Cottrell, County Clerk, John Fuson, Sheriff, Tim Harvey, County Attorney, Jeff Taylor, Director of Accounts and Budgets, and the following Commissioners:

Joshua Beal Nathan Burkholder Carmelle Chandler Joe Creek Billy Frye Ryan Gallant John Gannon David Harper Jason Knight Michael Lankford Rashidah Leverett Lisa Prichard Chris Rasnic Rickey Ray David Shelton Autumn Simmons Joe Smith Tangi Smith Jeremiah Walker Walker Woodruff

PRESENT: 20

ABSENT: Jorge Padro (1)

When and where the following proceedings were had and entered of record,

to-wit:

## The following Zoning Resolutions were Adopted:

- **CZ-24-2022** Resolution of the Montgomery County Board of Commissioners Amending the Zone Classification of the Property of Krystal McNallie
- CZ-25-2022 Resolution of the Montgomery County Board of Commissioners Amending the Zone Classification of the Property of Bhavna Patel

# The following Resolutions and Items were Adopted and Approved as part of the Consent Agenda:

- **22-12-1** Resolution of the Montgomery County Board of Commissioners Approving Amendments to the 2022-23 School Budget
- **22-12-2** Resolution to Amend the Budgets of Various Funds for Fiscal Year 2023 in Certain Areas of Revenues and Expenditures
- **22-12-3** Resolution to Appropriate Funds from the Sheriff's Office LESO 1033 Program (DRMO) Reserve Fund for Fiscal Year 2023
- **22-12-4** Resolution to Amend the Sheriff's Office Motor Vehicle Budget for Fiscal Year 2023
- 22-12-5 Resolution to Create a 10 Foot Utility Easement along the Western Boundary of the Health Department Property Located Between Madison Street and Veterans Plaza
- 22-12-6 Resolution to Amend Previous Resolution 10-1-1, a Resolution Regulating Private Ambulance Operations and Establishing Montgomery County Government as the Exclusive Provider of Emergency Patient Transport Within the Borders of Montgomery County
- **22-12-7** Resolution of the Montgomery County Board of Commissioners Authorizing Lease of Computers for CMCSS
  - Commission Minutes dated November 14, 2022
  - County Clerk's Report
  - Nominating Committee Nominations
  - County Mayor Nominations and Appointments

## The following Resolutions were Adopted:

- **22-12-8** Amended Resolution of the County Commission of the County of Montgomery, Tennessee, Authorizing the Execution of a Restated Intergovernmental Agreement Relating to a Public Parking Facility
- **22-12-9** Initial Resolution Authorizing the Issuance of Not to Exceed Fourteen Million

Dollars (\$14,000,000) General Obligation Bonds of Montgomery County, Tennessee

## **Reports Filed:**

1. Building & Codes Monthly Reports

2. CMCSS Quarterly Project Report

3. CMCSS Quarterly Finance Report

4. Accounts & Budgets Monthly Reports

5. Trustee's Monthly Reports

6. AOC Courtroom Security Report

## The Board was adjourned at 6:32 P.M.

Submitted by:

Jeresa Cottre SEAL SEAL Teresa Cottrell County Clerk

## County Clerk's Report January 9, 2023

Comes Teresa Cottrell, County Clerk, Montgomery County, Tennessee, and presents the County Clerk's Report for the month of December 2022.

I hereby request that the persons named on the list of new applicants to the office

of Notary Public be elected.

This report shall be spread upon the minutes of the Board of County

Commissioners.

This the 9<sup>th</sup> day of January 2023.

ADA 0 County Clerk

SEAL SEAL

NAME	HOME ADDRESS AND PHONE	BUSINESS ADDRESS AND PHONE
1. BRENDA BALDWIN	1615 RAILTON CRT APT B3 CLARKSVILLE TN 37043 678.761.0068	251 DOVER RD CLARKSVILLE TN 37042 9319057960
2. JENNIFER L BUTERBAUGH	356 WINTER TERRACE LN CLARKSVILLE TN 37040 931-933-1343 820 POLLARD RD	2595 WILMA RUDOLPH BLVD CLARKSVILLE TN 37040 9316458900
3. GARRETT W CALLOWAY	CLARKSVILLE TN 37042 931 906 9555	
4. ALEX CASTAGNO 5. S. G. CASTRO ABADIA	1813 BOURNE CIR CLARKSVILLE TN 37040 248-292-9905 1196 COUNTRY FIELDS LN CLARKSVILLE TN 37040 931 933 0585	2601 WILMA RUDOLPH BLVD CLARKSVILLE TN 37040 9319057936 330 PAGEANT LN CLARKSVILLE TN 37040 931 648 7288
6. CAITLIN DANIELS	7309 NORTH BARKER CIR UNIT A FT CAMPBELL KY 42223 843.860.7769	127 S THIRD ST CLARKSVILLE TN 37040 931.645.9900
7. HARRIET ELLECHEL	3389 SUMMERFIELD DR CLARKSVILLE TN 37042 931 444 4918	3402 CAINLO DR STE 900 CLARKSVILLE TN 37042 931 614 0877
8. ALYSIA JERRI FORKER	900 FISHER COURT CLARKSVILLE TN 37042 CLARKSVILLE 915-443-4517	121 N RIVERSIDE DRIVE CLARKSVILLE TN 37040 615-804-3151
9. ANTHONY E GLAND	420 CHESTNUT GROVE WAY CLARKSVILLE TN 37040 302.883.5037	595 ALFRED THUN RD CLARKSVILLE TN 37040 9316482884
10. REBECCA L HARVEY	1773 BRITTNEY CT CLARKSVILLE TN 37042 931 980 6586	1940 BRIDGEWATER DR CLARKSVILLE TN 37042 931 906 2123
11. BLAKLEY HOLLEY	808 LAUREL DR CLARKSVILLE TN 37043 931-436-5281	1201 W CREEK COYOTE TRAIL CLARKSVILLE TN 37040
12. DOMINIESHA HUNTER	825 PEACHERS MILL ROAD APT 407 CLARKSVILLE TN 37042 615-775-6002	107 WEST CONCORD DRIVE CLARKSVILLE TN 37042 931-553-1010

NAME	HOME ADDRESS AND PHONE	<b>BUSINESS ADDRESS AND PHONE</b>
	51 LADD DR #B	
13. XIYYA JACKSON	CLARKSVILLE TN 37040	
	317-909-0205	
	961 RIDGEWOOD DR	961 RIDGEWOOD DR
14. MARIBETH KNIGHT	CLARKSVILLE TN 37043	CLARKSVILLE TN 37043
	760-887-1507	7608871507
	2238 KIM DRIVE	319 MADISON STREET
15. BROOKE M KNIGHT	CLARKSVILLE TN 37043	CLARKSVILLE TN 37040
	931 289 6256	931 647 0221
	94 GRASSMIRE DR	94 GRASSMIRE DR
16. ARNECIA LEE	CLARKSVILLE TN 37042	CLARKSVILLE TN 37042
	662.695.5991	662.695.5991
	1220 SOUTHERN PKWY	212 MADISON ST
17. MADISON L MANN	CLARKSVILLE TN 37040	CLARKSVILLE TN 37040
	931-472-4690	9316475959
	108 COTTON COURT	2553 DULLES VIEW DR STE 700
18. LANA MATTHON	CLARKSVILLE TN 37040	HERNDON VA 20171
	706 207 7795	2707982242
	1507 KINGBIRD DR	1033 DEMONBREUN ST SUITE 400
19. STEVEN MCGHAW	CLARKSVILLE TN 37040	NASHVILLE TN 37201
	901-692-3293	
20. CONSTANCE SHERRELL	1507 KINGBIRD DR	401 COMMERCE
MCGHAW	CLARKSVILLE TN 37040	NASHVILLE TN 37203
NCOLIX44	931.346.6167	
	3675 SANGO RD	1249 PARADISE HILL RD
21. JENNIFER MILAUCKAS	CLARKSVILLE TN 37043	CLARKSVILLE TN 37040
	931 980 1609	931 647 6333
	1816 SCOTTISH CIRCLE	925 BRIARWOOD DR
2. STEPHANIE NALL	CLARKSVILLE TN 37040	CLARKSVILLE TN 37040
	931 320 3863	931 648 2365
	675 DURHAM RD	
23. MARK A ODOM	ADAMS TN 37010	
	931 472 8677	
	675 DURHAM RD	650 JOEL DR
4. KIMBERLY A ODOM	ADAMS TN 37010	FORT CAMPBELL KY 42223
	931 472 8678	270 956 0097
	1484 KINGBIRD DR	
5. DIANE OLIVER	CLARKSVILLE TN 37040	1579 FT CAMPBELL BLVD CLARKSVILLE TN 37042

NAME	HOME ADDRESS AND PHONE	<b>BUSINESS ADDRESS AND PHONE</b>
26. LINDSAY PERALES	5195 WATKINS FORD RD SOUTHSIDE TN 37171 615 828 4562	2285 TRENTON RD CLARKSVILLE TN 37040 931 552 1111
27. KAYLYN PICKENS	2017 CALIFORNIA AVE UNIT A FORT CAMPBELL KY 42223 417-288-5115	127 S 3RD CLARKSVILLE TN 37040 9316459900
28. JADE PINGLETON	2243 FAIRFAX DR CLARKSVILLE TN 370043 270-987-8778	127 S THIRD ST CLARKSVILLE TN 37040
29. ALEXANDRA L POMALES	957 CULVERSON CT CLARKSVILLE TN 37040 801-833-5447	
30. LAUREN PRIDGEN	1041 VAN BUREN CT CLARKSVILLE TN 37040 407-766-3533 1326 VENESSA DR	1041 VAN BUREN CT CLARKSVILLE TN 37040 4077663533 1206 STATE HWY 48
31. MARY L RANGEL MATTOX	CLARKSVILLE TN 37042 678-201-7698 2746 W COUNTY FARM RD	CLARKSVILLE TN 37040 9319201510 4980 HWT 41 A SOUTH
32. MARICA K RICE	SPRINGFIELD TN 37172 615-210-4893	CLARKSVILLE TN 37043 9313681523 121 N RIVERSIDE DR
33. MICHAEL S RICHARDS JR	373 DONNA DR CLARKSVILLE TN 37042 931-538-0108 1925 ASHLAND CITY RD APT	CLARKSVILLE TN 37040 615.564.0098
34. DIONE L RODGERS	622 CLARKSVILLE TN 37043 865-300-1079	200 ATHENS WAY SUITE C NASHVILLE TN 37243
35. NATALIE ROSS BAGGETT	931 624 4556	601 COLLEGE ST CLARKSVILLE TN 37044 931 221 7888
36. LAUREL ROWLAND	1312 JARED RAY DR CLARKSVILLE TN 37042 912-704-3450	412 FRANKLIN ST CLARKSVILLE TN 37040 9319195060
37. DEANNA SHEPARD	101 LEALAND DR CLARKSVILLE TN 37042 931 624 2929	

NAME	HOME ADDRESS AND PHONE	BUSINESS ADDRESS AND PHONE
	1002 VENISON LANE	
38. S. SIBLEY	CLARKSVILLE TN 37043	
	615 337 0779	
	948 NECTAR CT	948 NECTAR CT
39. DAVID SMITH	ADAMS TN 37010	ADAMS TN 37010
	931 436 5055	931 436 5055
and the second se	2023 DORSEY COURT	
40. JOSEPHUS SMITH III	CLARKSVILLE TTN 37043	
	205.705.7606	
	423 MCMURRY ROAD	127 S 3RD STREET
41. ABIGAIL L SPEIDEL	CLARKSVILLE TN 37040	CLARKSVILLE TN 37040
	219 730 7460	9316459900
	2657 KEYLAND DR	2215 MADISON ST
42. CHASIDY LEIGH SULLIVAN	CLARKSVILLE TN 37040	CLARKSVILLE TN 37043
	931 551 5106	931 645 1857
	2960 CORE DR	
43. LISA A WALKER	CLARKSVILLE TN 37040	
	931 266 4744	615 586 2056
	2475 ELKMONT DR	
44. JOYCE M WESTFALL	CLARKSVILLE TN 37040	
	912-492-8649	
	690 BUTTERCUP DR	
45. K. WOODS	CLARKSVILLE TN 37040	
	931.218.0727	

#### NOMINATING COMMITTEE NOMINATIONS

#### January 9, 2023

#### AGRICULTURAL EXTENSION COMMITTEE

E. Steve Green nominated for a second two-year term to expire January 2025. (Deferred to February).

Commissioner Billy Frye nominated to replace Commissioner Carmelle Chandler for a two-year term to expire January 2025.

### JAIL AND JUVENILE DETENTION COMMITTEE

Commissioner Jeremiah Walker nominated to replace Commissioner Walker Woodruff for a two-year term to expire January 2025.

Commissioner David Shelton nominated to replace Commissioner Joe Smith for a two-year term to expire January 2025.

#### MUSEUM BOARD

Kyong Dawson nominated to fill the unexpired term of Paige Adkins with term to expire January 2025.

Commissioner Joe Creek is eligible to be nominated for a second three-year term to expire January 2026.

#### **NOMINATING COMMITTEE**

Commissioner John Gannon nominated to replace Commissioner David Harper from Districts 1, 3, or 19 for a two-year term to expire January 2025.

Commissioner Michael Lankford has been filling the unexpired term of Commissioner Bryant and is eligible for nomination for a two-year term to expire January 2025.

Commissioner Tangi Smith has been filling the unexpired term of Commissioner Lewis and is eligible for nomination for a two-year term to expire January 2025.

#### SCHOOL LIAISON COMMITTEE

Commissioner Carmelle Chandler nominated to replace Commissioner Lisa Prichard from Districts 8, 9, 10, 11 or 12 for a two-year term to expire January 2025.

#### **COUNTY MAYOR NOMINATIONS**

#### January 9, 2023

#### ANIMAL CARE AND CONTROL COMMITTEE

Commissioner Ryan Gallant nominated to replace Commissioner Joe Smith for a two-year term to expire January 2025.

Lt. Benjamin Blackmon nominated to replace Capt. Scott Thornton for a two-year term to expire January 2025.

Tanner Shamblin has been filing the unexpired term of Tracie Hogan and is nominated for a two-year term to expire January 2025.

### **PURCHASING COMMITTEE**

Commissioner Jorge Padro has been filling the unexpired term of Commissioner Sigler and is nominated for a one-year term to expire January 2024.

Commissioner Nathan Burkholder has been filling the unexpired term of Commissioner Bryant and is nominated for a one-year term to expire January 2024.

Commissioner Carmelle Chandler has been filling the unexpired term on Commissioner J. Allbert and is nominated for a one-year term to expire January 2024.

Commissioner Jason Knight nominated to replace Commissioner Joe Creek for a one-year term to expire January 2024.

#### **RULES COMMITTEE**

Commissioner Autumn Simmons has been filing the unexpired term of Commissioner J. Allbert and is nominated for a two-year term to expire January 2025.

Commissioner Joe Creek has been filling the unexpired term of Commissioner Keene and is nominated for a two-year term to expire January 2025.

Commissioner Josh Beal nominated to replace Commissioner David Harper for a two-year term to expire January 2025.

Commissioner Joe Smith nominated to replace Commissioner John Gannon for a two-year term to expire January 2025.

Commissioner Michael Lankford nominated to replace Commissioner Rickey Ray for a two-year term to expire January 2025.

## **EMERGENCY MEDICAL SERVICES**

Commissioner Rickey Ray nominated to fill the unexpired term of Commissioner Gallant with term to expire July 2024.

#### **COUNTY MAYOR APPOINTMENTS**

#### January 9, 2023

#### **BUDGET COMMITTEE**

Commissioner Joe Smith has been filling the unexpired term of Commissioner Rocconi and is appointed for a one-year term to expire January 2024.

Commissioner Autumn Simmons has been filling the unexpired term of Commissioner Lewis and is appointed for a one-year term to expire January 2024.

Commissioner Rashidah Leverett is appointed for another one-year term to expire January 2024.

#### **E911 EMERGENCY COMMUNICATION DISTRICT BOARD**

Sheriff John Fuson is reappointed for another four-year term to expire January 2027.

Chief David Crockarell has been filling the unexpired term of Chief Ansley and is appointed for a four-year term to expire January 2027.

Director Jimmie Edwards is reappointed for another four-year term to expire January 2027.

#### **STORM WATER BOARD OF APPEALS**

Nick Powell is appointed to replace Brian Trotter (Technical) for a two-year term to expire January 2025.

Jon Clark is appointed to replace Brad Martin (Lay Member) for a two-year term to expire January 2025.

Eric Hawkins is appointed to replace Mark Cook (Lay Member) for a two-year term to expire January 2025.

Tanner Shamblin is appointed to replace George Watson (Alternate) for a two-year term to expire January 2025.

#### **CLARKSVILLE MONTGOMERY COUNTY INSURANCE TRUST**

Heather Fleming is appointed to replace Michelle Lowe with the term to expire February 2026.

#### **CONVENTION AND VISITORS BUREAU**

Roy Feuring is appointed to fill the unexpired term of Tony Zaver with term to expire June 2024.

#### RESOLUTION AMENDING THE BUDGET OF THE MONTGOMERY COUNTY GENERAL FUND FOR THE PURPOSE OF CONTRACTING WITH A PRIVATE SECURITY FIRM AT VETERANS PLAZA

WHEREAS, Montgomery County is one of the fastest growing communities in Tennessee and the offices of Montgomery County must continue to efficiently and effectively meet the needs of the citizens of Montgomery County; and

WHEREAS, the offices of Montgomery County located at Veterans Plaza provide various services to the citizens of Montgomery County; and

WHEREAS, in order to provide for a safer more secure working environment for Montgomery County employees, as well as to provide a safe area for its citizens to conduct business with the County, it is the desire of Montgomery County Government to hire a private security firm to provide security at Veterans Plaza; and

WHEREAS, the cost of providing this service at Veterans Plaza would be in an amount not to exceed fifty thousand dollars (\$50,000) for the remainder of this fiscal year; and

WHEREAS, funds from the undesignated fund balance of the Montgomery County General Fund would be used to pay for this service.

**NOW, THEREFORE, BE IT RESOLVED** by the Montgomery County Board of Commissioners assembled in regular session on this 9<sup>th</sup> day of January 2023 that the Montgomery County General Fund budget is hereby amended as follows for the purpose of providing private security at Veterans Plaza for its employees, as well as the citizens that utilize the property.

ACCOUNT NUMBER

101-54110-00000-54-52070 101-51810-00000-51-53990 DESCRIPTION Medical Insurance Other Contracted Services AMOUNT (\$50,000.00)

\$50,000.00 \$50,000.00

Duly passed and adopted this 9<sup>th</sup> day of January 2023.

Sponsor

Commissioner

Approved \_\_\_\_\_

**County Mayor** 

Attest

#### RESOLUTION TO AMEND THE FISCAL YEAR 2023 DRUG CONTROL FUND BUDGET FOR THE PURCHASE OF A PATROL SERVICE CANINE

WHEREAS, the Montgomery County Drug Control Fund generates revenue from fines and forfeitures from drug related cases in the Montgomery County court system as well as fines and forfeiture from the Tennessee Department of Safety; and

WHEREAS, the county legislative body may appropriate these funds for certain legitimate law enforcement expenditures, to include Patrol Service Canines; and

WHEREAS, the county legislative body appropriated funds for the Fiscal Year 2023 budget for various expenses, but not the purchase of Patrol Service Canine as this was an unanticipated expenditure.

**NOW, THEREFORE, BE IT RESOLVED** by the Montgomery County Board of Commissioners assembled in regular business session this 9<sup>th</sup> day of January 2023, appropriate funds from the Drug Control Fund in the amount of \$13,500.00 to the operational Drug Control Budget.

**BE IT FURTHER RESOLVED** that the Director of Accounts and Budgets amend the appropriate accounts accordingly.

LAW ENFORCEMENT EQUIP 122-54110-00000-54-57160 \$ 13,500.00

Duly passed and approved this 9<sup>th</sup> day of January 2023.

Sponsor	CAULUA	
Commissioner	Johne Por	
Approved	County Mayor	

Attest\_



Montgomery County Government

Phone 931-648-5718 Fax 931-553-5121

350 Pageant Lane Suite 309 Clarksville, TN 37040

Building and Codes Department

#### Memorandum

TO: Wes Golden, County Mayor

FROM: Rod Streeter, Building Commissioner

 $N \leq$ 

DATE: January 3, 2023

#### SUBJ: December 2022 ADEQUATE FACILITIES TAX REPORT

The total number of receipts issued in December 2022 is as follows: City 68 and County 40 for a total of 108.

There were 34 receipts issued on single-family dwellings, 15 receipts issued on multi-family dwellings with a total of 67 units, 0 receipts issued on condominiums with a total of 0 units, 0 receipts issued on townhouses. There was 4 exemption receipt issued.

The total taxes received for December 2022 was \$52,000.00 The total refunds issued for December 2022 was \$0.00. Total Adequate Facilities Tax Revenue for December 2022 was \$52,000.00

#### FISCAL YEAR 2022/2023 TOTALS TO DATE:

TOTAL NUMBER OF Adequate Facilities Tax Receipts Issued:	City: 1475 County: 302 Total: 1777
TOTAL REFUNDS:	\$1,000.00
TOTAL TAXES RECEIVED:	\$952,500.00

# NUMBER OF LOTS AND DWELLINGS ISSUED CITY COUNTY TOTAL

LOTS 5 ACRES OR MORE:	0	33	33
SINGLE-FAMILY DWELLINGS:	243	178	421
MULTI-FAMILY DWELLINGS (166 Receipts):	1101	78	1179
CONDOMINIUMS: (44 Receipts)	44	0	44
TOWNHOUSES:	92	0	92
EXEMPTIONS: (4 Receipts)	1	7	8
REFUNDS ISSUED: (1 Receipt)	(0)	(1)	(1)

#### RS/bf

Wes Golden, County Mayor Jeff Taylor, Accounts and Budgets Teresa Cottrell, County Clerk cc:



350 Pageant Lane Suite 309 Clarksville, TN 37040

Phone 931-648-5718 Fax 931-553-5121

Memorandum

TO: Wes Golden, County Mayor

FROM: Rod Streeter, Building Commissioner

DATE: January 3, 2023

SUBJ: December 2022 PERMIT REVENUE REPORT

The number of permits issued in December 2022 is as follows: Building Permits 63, Grading Permits 0, Mechanical Permits 34, and Plumbing Permits 18 for a total of 115 permits.

The total cost of construction was \$11,356,501.00. The revenue is as follows: Building Permits \$16,018.10, Grading Permits \$0.00, Plumbing Permits \$1,800.00, Mechanical Permits: \$3,450.00 Plans Review \$2,960.00, BZA \$250.00, Re-Inspections \$550.00, Pre-Inspection \$0.00, Safety Inspection \$0.00, and Miscellaneous Fees \$0.00 the total revenue received in December 2022 was \$50,191.20.

#### FISCAL YEAR 2022/2023 TOTALS TO DATE:

NUMBER OF SINGLE FAMILY PERMITS:	177
COST OF CONSTRUCTION:	\$249,196,525.00
NUMBER OF BUILDING PERMITS:	583
NUMBER OF PLUMBING PERMITS:	160
NUMBER OF MECHANICAL PERMITS:	300
NUMBER OF GRADING PERMITS:	2
BUILDING PERMITS REVENUE:	\$1,391.756.80
PLUMBING PERMIT REVENUE:	\$18,700.00
MECHANICAL PERMIT REVENUE:	\$30,250.00
GRADING PERMIT REVENUE:	\$1,095.00
RENEWAL FEES:	\$950.00
PLANS REVIEW FEES:	\$143,053.75
BZA FEES:	\$1,750.00
RE-INSPECTION FEES:	\$3,250.00
PRE-INSPECTION FEES:	\$0.00
SAFETY INSPECTION FEES:	\$0.00
MISCELLANEOUS FEES:	\$0.00
MISC REFUNDS	\$2,073.75
SWBA	\$0.00
TOTAL REVENUE:	\$1,591,929.30

#### RS/bf

cc: Wes Golden, County Mayor Jeff Taylor, Accounts and Budgets Teresa Cottrell, County Clerk



FOR 2023 06

JOURNAL DETAIL 2023 1 TO 2023 6

	ORIGINAL ESTIM REV	REVISED EST REV	ACTUAL YTD REVENUE	ACTUAL MTD REVENUE	REMAINING REVENUE	PCT COLL
101 COUNTY GENERAL						
40110 CURRENT PROPERTY TAX 40120 TRUSTEE'S COLLECTIONS - PYR 40125 TRUSTEE COLLECTIONS - BANKRUP 40130 CIRCUIT/CHANCERY COLLECT-PYR 40140 INTEREST & PENALTY 40161 PMTS IN LIEU OF TAXES - T.V.A 40162 PMTS IN LIEU OF TAXES - UTILIT 40163 PMTS IN LIEU OF TAXES - OTHER 40200 HOTEL/MOTEL TAX 40250 LITIGATION TAX - GENERAL 40260 LITIGATION TAX - GENERAL 40260 BANK EXCISE TAX 40300 WHOLESALE BEER TAX 41120 ANIMAL REGISTRATION 41130 ANIMAL VACCINATION 41140 CABLE TV FRANCHISE 41520 BUILDING PERMITS 41540 PLUMBING PERMITS 41540 PLUMBING PERMITS 41540 PFICERS COSTS 42141 DRUG COURT FEES 42142 VETERANS TREATMENT COURT FEES 42142 VETERANS TREATMENT COURT FEES 42142 VETERANS TREATMENT COURT FEES 42190 DATA ENTRY FEES -CIRCUIT COUR 42191 COURTROOM SECURITY - CIRCUIT 42192 CIRCUIT COURT VICTIMS ASSESS 42311 FINES - LITTERING 42320 OFFICERS COSTS 42341 DRUG COURT FEES 42342 VETERANS TREATMENT COURT FEES 42342 VETERANS TREATMENT COURT FEES 42310 FINES 42311 FINES - LITTERING 42320 OFFICERS COSTS 42341 DRUG COURT FEES 42342 VETERANS TREATMENT COURT FEES 42342 VETERANS TREATMENT COURT FEES 42341 DRUG COURT FEES 42342 VETERANS TREATMENT COURT FEES 42342 VETERANS TREATMENT COURT FEES 42341 DRUG COURT FEES 42342 VETERANS TREATMENT COURT FEES 42341 DRUG COURT FEES 42342 VETERANS TREATMENT COURT FEES 42340 DATA ENTRY FEE-GENERAL SESSIONS 42380 DUI TREATMENT FINES 42390 DATA ENTRY FEE-GENERAL SESS 42392 GEN SESSIONS VICTIM ASSESSMNT 42400 FINES 42400 OFFICERS COSTS 42450 JAIL FEES	$\begin{array}{c} -67,848,000\\ -1,000,000\\ -30,000\\ -500,000\\ -500,000\\ -763\\ -1,415,000\\ -915,327\\ -2,200,000\\ -410,000\\ -80,000\\ -1,600,000\\ -400,000\\ -400,000\\ -195,000\\ -10,000\\ -195,000\\ -10,000\\ -275,000\\ -10,000\\ -275,000\\ -10,000\\ -275,000\\ -18,000\\ -275,000\\ -14,000\\ -22,000\\ -1,600\\ -27,500\\ -375,000\\ -14,000\\ -22,000\\ -1,800\\ -22,000\\ -14,250\\ -225,000\\ -50,000\\ -1,700\\ -50,000\\ -15,000\\ -63,000\\ -50,000\\$	$\begin{array}{c} -67,848,000\\ -1,000,000\\ -30,000\\ -300,000\\ -763\\ -1,415,000\\ -915,327\\ -2,200,000\\ -400,000\\ -400,000\\ -400,000\\ -400,000\\ -195,000\\ -10,000\\ -20,000\\ -10,000\\ -20,000\\ -20,000\\ -20,000\\ -25,000\\ -1,600\\ -1,600\\ -25,000\\ -25,000\\ -25,000\\ -25,000\\ -25,000\\ -25,000\\ -25,000\\ -25,000\\ -25,000\\ -25,000\\ -25,000\\ -25,000\\ -25,000\\ -25,000\\ -25,000\\ -25,000\\ -20,000\\ -20,000\\ -20,000\\ -20,000\\ -20,000\\ -50,000\\$	$\begin{array}{c} -5,522,608.59\\ -427,345.89\\ -17,699.65\\ -186,075.86\\ -128,025.69\\ -762.74\\ -778,002.02\\ -71,608.00\\ -1,075,015.32\\ -164,460.65\\ -32,335.81\\ -230,390.50\\ -101,336.30\\ -8,704.00\\ -186,741.50\\ -101,336.30\\ -8,704.00\\ -138,758.48\\ -677,349.65\\ -19,150.00\\ -138,758.48\\ -677,349.65\\ -19,150.00\\ -138,758.48\\ -677,393.36\\ -511.81\\ -249.13\\ -4,453.00\\ -3,411.62\\ -1,746.35\\ -67,209.87\\ -356.25\\ -110,842.96\\ -123.74\\ -10,636.91\\ -7,240.43\\ -129,582.48\\ -7,470.12\\ -23,129.49\\ -22,252.88\\ -408.50\\ -7,499.14\\ -10,139.20\\ \end{array}$	$\begin{array}{c} .00\\ .00\\ .00\\ .00\\ .00\\ .00\\ .00\\ .00$	$\begin{array}{c} -62, 325, 391.41\\ -572, 654.11\\ -12, 300.35\\ -313, 924.14\\ -171, 974.31\\ -26\\ -636, 997.98\\ -843, 719.00\\ -1, 124, 984.68\\ -245, 539.35\\ -47, 664.19\\ -1, 369, 609.50\\ -400, 000.00\\ -213, 258.50\\ -93, 663.70\\ -1, 296.00\\ -136, 241.52\\ -322, 650.35\\ -850.00\\ -136, 241.52\\ -322, 650.35\\ -850.00\\ -136, 241.52\\ -322, 650.35\\ -7, 666.34\\ -14, 606.64\\ -1, 088.19\\ -1, 78.65\\ -67, 790.13\\ -1, 778.65\\ -67, 790.13\\ -106.25\\ -114, 157.04\\ -376.26\\ -9, 363.09\\ -7, 009.57\\ -70, 417.52\\ -372, 529.88\\ -39, 870.51\\ -27, 747.12\\ -1, 291.50\\ -7, 500.86\\ -52, 860.80\\ \end{array}$	8.1% 42.7% 59.0% 37.2% 42.7% 100.0% 55.0% 7.8% 40.1% 40.4% 14.4% 40.4% 14.4% 67.7% 57.0% 57.0% 67.7% 87.0% 57.5% 67.7% 45.2% 49.5% 50.6% 50.0% 5% 49.5% 49.5% 49.5% 50.8% 49.5% 50.0% 50.0% 50.0% 49.5% 50.0% 50.0% 50.0% 49.5% 50.0%

FOR 2023 06

JOURNAL DETAIL 2023 1 TO 2023 6

2490     DATA ENTRY FEE-JUVENTLE COURT     -10,250     -2,785.02     -472.00     -7,464.98     27,2%       42520     OFFICERS COSTS     -35,000     -35,000     -2,182.03     -20,502.30     41.4%       42510     DATA ENTRY FEE -CHANCERY COUR     -5,000     -2,186.00     -2324.00     -2644.23     35.6%       42610     PINES     -1,000     -2,185.00     -44.01.000     -2,475.00     -247.00     -644.23     35.6%       42610     PROCEEDS INCOMPETIS/PENALTIE     -10,000     -27.195.00     -4,010.00     -2,795.00     -14,806.38     19.1%       42120     PATENT CHARGES     -6,900.000     -69.000     -37.70     -27.00     -27.750.00		ORIGINAL	REVISED	ACTUAL YTD	ACTUAL MTD	REMAINING PCT
2490     DATA     ENTRY     FEE-JUVENILE     COURT     -10,250     -2,785.02     -472.00     -7,464.98     27.2%       42520     OFFICERS     -55.000     -35.000     -14.477.70     -2.132.33     -20.502.30     41.4%       42510     DATA     ENTRY     FEE     -74.664.98     27.2%       42510     DATA     ENTRY     FEE     -74.664.98     27.2%       42500     DATA     ENTRY     FEE     -73.000     -30.000     -21.85.00     -20.502.00     -2.664.23     55.60       42910     PROCEEDS     CONTISCATE PROPERT     -36.000     -60.900.00     -16.160.00     -14.806.38     19.1%       45120     PATENT CHARGES     -6.900.000     -55.000     -37.70.00     -27.70.00     -27.50.00     -28.29.63.54 </th <th></th> <th>ESTIM REV</th> <th>EST REV</th> <th>REVENUE</th> <th>REVENUE</th> <th>REVENUE COLL</th>		ESTIM REV	EST REV	REVENUE	REVENUE	REVENUE COLL
42490   DATA ENTRY FEE-JUVENILE COURT   -10,250   -2,750,00   -7,464,38   27,2%     42520   OFTLECERS COSTS   -35,000   -5,000   -2,132,33   -2,02,33   -2,122,33   -2,412,00   41,48%     42610   FINCS   -10,000   -10,000   -35,000   -2,135,00   -2,135,00   -2,412,00   41,48%     42610   FINCS   -10,000   -35,000   -3,000   -3,000   -2,000   -2,475,00   0.0,07%     42640   FINCS   -10,800   -3,000   -3,000   -6,000,000   -2,475,000   -2,475,00   -2,475,00   -2,475,00   -2,475,00   -2,475,00   -2,475,00   -2,475,00   -2,475,00   -2,750,00   3,992,247,46   47,980   -2,750,00   3,992,247,46   47,980   -47,900   -10,250,00   -2,750,00   3,922,247,46   47,980   -2,750,00   3,922,247,46   47,980   -2,750,00   3,922,247,46   47,980   -2,750,00   3,922,247,46   47,980   -2,750,00   3,922,247,46   47,980   -2,750,00   3,922,247,46   47,980   -2,750,00   3,922,247,46   47,980   -2,750,00   3,922,247,46   47,980						
$ \begin{array}{cccccccccccccccccccccccccccccccccccc$	42490 DATA ENTRY FEE-JUVENILE COURT	-10,250	-10,250	-2,785.02	-472.00	-7,464.98 27.2%
	42520 OFFICERS COSTS	-35,000	-35,000	-14,497.70	-2,132.35	-20,502.30 41.4%
	42530 DATA ENTRY FEE -CHANCERY COUR	-5,000	-5,000	-2,188.00	-324.00	-2,812.00 43.8%
	42610 FINES	-1,000	-1,000	-355.77	-130.62	-644.23 35.6%
42910PROCEEDS -CONFISCATED PROPERT $-3,000$ $-225.00$ $.000$ $-2,475.00$ $17.58$ 42990OTHER FINES/FORFENTS/PENALTIE $-18,300$ $-3,493.62$ $-616.00$ $-124,806.38$ $19.1X$ 43120PATIENT CHARGES $-6,900,000$ $-6,900,000$ $-3,07,752.54$ $-516.087.95$ $-2,750.00$ $-2,750.00$ 43140ZOIMING STUDIES $-4,500$ $-1,750.00$ $-5,779.00$ $-19,230.00$ $65.0\%$ 43130RECRATION FEES $-9,200$ $-7,700$ $-49,045.01$ $-4,500$ $-27,700$ $-28,29.61$ 43350RECRATION FEES $-9,200$ $-9,200$ $-5,779.00$ $-27,705.01$ $23,287.61$ $28,85.51$ 43365RECND MAAGEMENT $-475,500$ $-200.456.26$ $-34,179.200$ $-277.665.74$ $40.0\%$ 43365RECND MAACHINE COLLECTIONS $-387.000$ $-48,000$ $-56,556.46$ $-22,677.28$ $-220,423.14$ $43.0\%$ 43380VENDING MACHINE COLLECTIONS $-68,000$ $-38,287.00$ $-14,652.000$ $83.287.00$ $-23,672.00$ $23.37.672.00$ $23.37.672.00$ $23.37.672.00$ $-23,672.00$ $23.37.672.00$ $-23,672.00$ $23.37.672.00$ $-23.672.00$ $23.37.672.00$ $-23.672.00$ $23.37.672.00$ $-23.672.00$ $23.37.672.00$ $-23.672.00$ $23.37.672.00$ $-23.672.00$ $23.37.672.00$ $-23.672.00$ $23.37.672.00$ $-23.672.00$ $23.37.672.00$ $-23.672.00$ $23.37.672.00$ $-23.672.00$ $23.37.672.00$ $-23.672.00$ $23.37.672.00$ $-23.672.00$ $23$	42641 DRUG COURT FEES	-30,000	-30,000	-27,195.00	-4,010.00	-2,805.00 90.7%
	42910 PROCEEDS -CONFISCATED PROPERT	-3,000	-3,000	-525.00	.00	-2,475.00 17.5%
$ \begin{array}{cccccccccccccccccccccccccccccccccccc$	42990 OTHER FINES/FORFEITS/PENALTIE	-18,300	-18,300	-3,493.62	-616.00	-14,806.38 19.1%
	43120 PATIENT CHARGES	-6,900,000	-6,900,000	-3,307,752.54	-516,087.95	-3,592,247.46 47.9%
	43140 ZONING STUDIES	-4,500	-4,500	-1,750.00	-250.00	-2,750.00 38.9%
$\begin{array}{cccccccccccccccccccccccccccccccccccc$	43190 OTHER GENERAL SERVICE CHARGES	-55,000	-55,000	-35,750.00	-5,779.00	-19,250.00 65.0%
$ \begin{array}{cccccccccccccccccccccccccccccccccccc$	43340 RECREATION FEES	-17,000	-17,000	-49,045.01	-4,850.01	32,045.01 288.5%
$\begin{array}{rrrrrrrrrrrrrrrrrrrrrrrrrrrrrrrrrrrr$	43350 COPY FEES	-9,200	-9,200	-5,370.37	-217.70	-3,829.63 58.4%
43366   GREENBELT LATE APPLICATION FE   0   -250.00   .00   250.00   100.0%     43370   TELEPHONE COMMISSIONS   -387,000   -387,000   -36,566.48   -3,562.80   -37,443.52   44.30%     43380   VENDING MACHINE COLLECTIONS   -68,000   -68,000   -30,556.48   -3,562.80   -37,443.52   44.30%     43383   TAILING AND REGISTRATION   0   -68,287.00   -16,572.00   -42,460.00   46.9%     43393   PARDATION FEES   -77,000   -3,282.00   -290.00   -22,672.00   12.3%     43395   SEXUAL OFFENDER FEES   SHERIF   -30,000   -42,000   -2,387.23   -17,140.97   42.9%     43395   SEXUAL OFFENDER FEE   SHERIF   -30,000   -42,000   -1,28.00   -22,531.00   24.9%     43390   OTHER CHARGES FOR SERVICES   -4,200   -7,127.00   -128.00   -219.1,196.88   -20.91.196.88   -219.1,196.88   -21.91,196.88   -21.91,196.88   -21.91,196.88   -21.91,196.88   -21.91,196.88   -21.91,196.88   -21.91,196.88   -21.91,196.88   -21.91,196.88   -21.91,196.88   -21.91,196.88   21.91,196.88	43365 ARCHIVE & RECORD MANAGEMENT	-475,500	-475,500	-200,456.26	-34,179.20	-275,043.74 42.2%
$\begin{array}{rrrrrrrrrrrrrrrrrrrrrrrrrrrrrrrrrrrr$	43366 GREENBELT LATE APPLICATION FE	0	0	-250.00	.00	250.00 100.0%
43380   VENDING MACHINE COLLECTIONS   -68,000   -68,000   -30,556.48   -3,552.80   -37,443.52   44.9%     43383   TITLIGA AND REGISTRATION   0   0   -83,287.00   -14,552.00   83,287.00   -46,000   46,9%     43393   PROBATION FEES   -REGISTE   -80,000   -37,540.00   -61,20.00   -22,670.00   -23,672.00   12,3%     43394   DATA PROCESSING FEES - SHERIF   -30,000   -30,000   -2,387.23   -17,140.97   42.9%     43395   SEXUAL OFFENDER FEE - SHERIF   -18,000   -13,000   -7,469.00   -1,128.00   -22,513.00   24.9%     43990   OTHER CHARGES FOR SERVICES   -4,200   -7,127.00   -128.00   -22,97.00   169.7%     44110   INTEREST EARNED   -100,000   -100,000   -00   -30,000   -30,000   -30,000   -427,001.50   28.2%     44120   LEASE/RENTALS   -594,458   -167,456.50   -28,950.00   -47,001.50   28.2%     44140   SALE OF ARUPONES   -341,804   -341,804   -156,512.30   -18,839.21   -185,651.70   45.7%     44120	43370 TELEPHONE COMMISSIONS	-387,000	-387,000	-166,576.46	-32,677.28	-220,423.54 43.0%
43383   TITLING AND REGISTRATION   0   0   -83,287.00   -14,652.00   83,287.00   100.0%     43392   DATA PROCESSING FEES - REGISTE   -80,000   -27,540.00   -6,120.00   -23,672.00   12.3%     43394   DATA PROCESSING FEES - SHERIF   -30,000   -30,000   -2,387.23   -17,140.97   42.9%     43395   DATA PROCESSING FEES - SHERIF   -18,000   -18,000   -4,200.00   -200.00   -23,37.23   -17,140.97   42.9%     43396   DATA PROCESSING FEES - SHERIF   -18,000   -18,000   -7,127.00   -212,810   2,927.00   169.7%     43990   DATA PROCESSING FEES - SHERIF   -18,000   -7,127.00   -212,800   2,927.00   169.7%     44100   INTERCES FOR SERVICES   -4,200   -7,127.00   -28,950.00   -427,001.50   28.2%     44120   DALESS/RENTALS   -594,458   -516,455.23   -18,839.21   -185,651.70   45.7%     44120   SALE OF EQUIPMENT   -5,000   -5,000   -61,100.00   .00   3000.00   100.00%     44170   SALE OF EQUIPMENT   -5,000   -5,000.00   -3,000.00<	43380 VENDING MACHINE COLLECTIONS	-68,000	-68,000	-30,556.48	-3,562.80	-37,443.52 44.9%
43392   DATA PROCESSING FEES   -80,000   -37,540.00   -6,120.00   -42,460.00   46.3%     43393   PROBATION FEES   -77,000   -72,000   -32,387.23   -17,140.97   42.3%     43395   SEXUAL OFFENDER FEE - SHERIF   -180,000   -30,000   -12,859.03   -2,387.23   -17,140.97   42.9%     43395   SEXUAL OFFENDER FEE - SHERIFF   -180,000   -30,000   -7,469.00   -1,128.00   -22,531.00   24.9%     43396   DATA PROCESSING FEE-COUNTY CL   -30,000   -7,127.00   -128.00   22,531.00   24.9%     44100   INTEREST FEARMED   -100,000   -100,000   -00,196.88   -76,573.83   -2191.916.88-2091.2%     44140   SALE OF MAPS   -30,000   -3,000   00   -3,000.00   -3,000.00   -3,000.00   -427,001.50   28.2%     44100   MISCELLANEOUS REFUNDS   -341,804   -341,804   -156,152.30   -18,839.21   -185,651.70   45.7%     44530   SALE OF MAPS   -3,000   -3,000.00   -3,000.00   3,000.00   -3,000.00   20,000.00   20,000.00   -206,608.84   54.7%	43383 TITLING AND REGISTRATION	0	0	-83,287.00	-14,652.00	83,287.00 100.0%
$  \begin{array}{ccccccccccccccccccccccccccccccccccc$	43392 DATA PROCESSING FEES -REGISTE	-80,000	-80,000	-37,540.00	-6,120.00	-42,460.00 46.9%
$  \begin{array}{rrrrrrrrrrrrrrrrrrrrrrrrrrrrrrrrrrr$	43393 PROBATION FEES	-27,000	-27,000	-3,328.00	-290.00	-23,672.00 12.3%
43395   SEXUAL OFFENDER FEE - SHERIFF   -18,000   -18,000   -20,00   -20,00   -213,800.00   23,3%     43396   DATA PROCESSING FEE-COUNTY CL   -30,000   -30,000   -7,469,00   -1,128,00   -22,531.00   24,2%     4390   OTHER CHARGES FOR SERVICES   -4,200   -4,200   -7,127.00   -128.00   2,27.00   169.7%     44110   INTEREST EARNED   -100,000   2,091,196.88   -76,573.83   -2,191,196.88-2091.2%     44120   LEASE/RENTALS   -594,458   -594,458   -564,550   -28,950.00   -427,001.50   28.2%     44140   SALE OF MAPS   -3,000   -5,000   -61,100.00   .00   -3,000.00   -3,000.00   -3,000.00   -3,000.00   -427,001.50   28.2%     44530   SALE OF EQUIPMENT   -5,000   -56,6355   -446,6355   -249,746.16   -42,291.87   -206,608.84   54.7%     44530   CONTRIBUTIONS & GIFTS   0   -3,000.00   -3,000.00   -3,000.00   -122,03,38.80   -1,200,186.50   42.8%     45500   CURUT CLERK   -456,355   -456,355   -249,76.16   -42,291.87 <td< td=""><td>43394 DATA PROCESSING FEES - SHERIF</td><td>-30,000</td><td>-30,000</td><td>-12,859.03</td><td>-2,387.23</td><td>-17,140.97 42.9%</td></td<>	43394 DATA PROCESSING FEES - SHERIF	-30,000	-30,000	-12,859.03	-2,387.23	-17,140.97 42.9%
43396   DATA PROCESSING FEE-COUNTY CL   -30,000   -7,469,00   -1,128,00   -22,531,00   24,9%     43390   OTHER CHARGES FOR SERVICES   -4,200   -7,127,00   -128,00   -22,531,00   24,9%     44110   INTEREST EARNED   -100,000   -100,000   2,091,196.88   -76,573.83   -2,191,196.88-2091.2%     44140   SALE OF MAPS   -594,458   -594,458   -167,456.50   -28,950.00   -427,001.50   28,2%     44140   SALE OF MAPS   -341,804   -341,804   -156,152.30   -18,839.21   -185,651.70   45,7%     44570   CONTRIBUTIONS & GIFTS   0   0   -3,000.00   -3,000.00   3,000.00   1200.0%     44590   OTHER LOCAL REVENUES   -456,355   -456,355   -249,746.16   -42,291.87   -206,608.84   54,7%     45510   COUNTRY CLERK   -2,100,000   -899,813.50   -152,343.80   -1,200,0186.50   42.8%     45520   CURCUIT COURT CLERK   -460,000   -60,000   -77,226.05   -158,530.72   -902,773.95   46.9%     45500   JUVENILE COURT CLERK   -1,000,000   -77,996.54   -1	43395 SEXUAL OFFENDER FEE - SHERIFF	-18,000	-18,000	-4,200.00	-200.00	-13,800.00 23.3%
43990OTHERCHARGESFORSERVICES $-4,200$ $-7,127.00$ $-128.00$ $2,927.00$ $169.7\%$ 44110INTERESTEARNED $-100,000$ $-100,000$ $2,091,196.88$ $-76,573.83$ $-2.191,196.88-2091.2\%$ 44120LEASE/RENTALS $-594,458$ $-594,458$ $-167,456.50$ $-28,950.00$ $-427,001.50$ $28.2\%$ 44140SALE OF MAPS $-3,000$ $-3,000$ $-3,000$ $00$ $-3,000.00$ $00$ 44170MISCELLANEOUS REFUNDS $-341,804$ $-341,804$ $-156,152.30$ $-18,839.21$ $-185,651.70$ $45.7\%$ 44530SALE OF EQUIPMENT $-5,000$ $-5,000$ $-61,100.00$ $00$ $56,100.00$ $1222.0\%$ 44570CONTRIBUTIONS & GIFTS $0$ $0$ $-3,000.00$ $-3,000.00$ $3,000.00$ $100.0\%$ 4990OTHER LOCAL REVENUES $-456,355$ $-456,355$ $-249,746.16$ $-42,291.87$ $-206,608.84$ $54.7\%$ 45510COUNTY CLERK $-2,100,000$ $-2,100,000$ $-899,813.50$ $-152,343.80$ $-1,200,186.50$ $42.8\%$ 45520CIRCUIT COURT CLERK $-425,000$ $-425,000$ $-99,813.50$ $-158,530.722$ $-374,046.50$ $45.6\%$ 45560JUVENILECOURT CLERK $-200,000$ $-79,926.54$ $-15,109.10$ $-124,003.46$ $38.0\%$ 45560JUVENILECOURT CLERK $-200,000$ $-70,900$ $-70,238.10$ $-122,602.273,51.64$ $-397,611.90$ $70.2\%$ 45500SHERIFF $-70,000$ <td< td=""><td>43396 DATA PROCESSING FEE-COUNTY CL</td><td>-30,000</td><td>-30,000</td><td>-7,469.00</td><td>-1,128.00</td><td>-22,531.00 24.9%</td></td<>	43396 DATA PROCESSING FEE-COUNTY CL	-30,000	-30,000	-7,469.00	-1,128.00	-22,531.00 24.9%
44110   INTEREST EARNED   -100,000   -100,000   2,091,196.88   -76,573.83   -2,191,196.88-2091,2%     44120   LEASE/RENTALS   -594,458   -594,458   -167,456.50   -28,950.00   -427,001.50   28.2%     44140   SALE OF MAPS   -3,000   -3,000   00   -3,000.00   .3   .00   -3,000.00   .0%     44170   MISCELLANEOUS REFUNDS   -341,804   -341,804   -156,152.30   -18,839.21   -185,651.70   45.7%     44530   SALE OF EQUIPMENT   -5,000   -5,000   -61,100.00   .00   3,000.00   100.0%     44570   CONTRIBUTIONS & GIFTS   0   0   -3,000.00   -3,000.00   3,000.00   100.0%     44590   OTHER LOCAL REVENUES   -456,355   -249,746.16   -42,291.87   -206,608.84   54.7%     45510   CURUIT COURT CLERK   -2,100,000   -2,100,000   -39,813.50   -152,343.80   -1,200,186.50   42.8%     45520   CIRCUIT COURT CLERK   -1,700,000   -797,226.05   -158,530.72   -902,773.95   46.9%     45560   JUVENILE COURT CLERK   -1,000,000	43990 OTHER CHARGES FOR SERVICES	-4,200	-4,200	-7,127.00	-128.00	2,927.00 169.7%
44120   LEASE/RENTALS   -594,458   -167,456.50   -28,950.00   -427,001.50   28.2%     44140   SALE OF MAPS   -3,000   -3,000   .00   .00   -3,000.00   .0%     44170   MISCELLANEOUS REFUNDS   -341,804   -341,804   -156,152.30   -18,839.21   -185,651.70   45.7%     44530   SALE OF EQUIPMENT   -5,000   -5,000   -61,100.00   .00   3,000.00   100.0%     44570   CONTRIBUTIONS & GIFTS   0   -3,000.00   -3,000.00   3,000.00   100.0%     44590   OTHER LOCAL REVENUES   -456,355   -456,355   -249,746.16   -42,291.87   -206,608.84   54.7%     45510   COUNTY CLERK   -2,100,000   -2,100,000   -305,953.50   -63,502.41   -374,046.50   42.8%     45520   CIERK & MASTER   -425,000   -425,000   -193,891.84   -32,447.49   -231,108.16   45.6%     45560   JUVENILE   COURT CLERK   -200,000   -200,000   -70,000   -72,388.10   -112,690.28   -297,611.90   70.2%     45560   JUVENILE   COURT CLERK   -20	44110 INTEREST EARNED	-100,000	-100,000	2,091,196.88	-76,573.83	-2,191,196.88-2091.2%
44140   SALE OF MAPS   -3,000   .00   .00   .00   -3,000.00   .0%     44170   MISCELLANEOUS REFUNDS   -341,804   -341,804   -156,152.30   -18,839.21   -185,651.70   45.7%     44530   SALE OF EQUIPMENT   -5,000   -5,000   -61,100.00   .00   56,100.00   1222.0%     44570   CONTRIBUTIONS & GIFTS   0   -3,000.00   -3,000.00   3,000.00   100.0%     44990   OTHER LOCAL REVENUES   -456,355   -456,355   -249,746.16   -42,291.87   -206,608.84   54.7%     45510   COUNTY CLERK   -2,100,000   -2,100,000   -305,953.50   -63,502.41   -374,046.50   42.8%     45520   CIRCUIT COURT CLERK   -1,700,000   -1,700,000   -797,226.05   -158,530.72   -902,773.95   46.9%     45550   CLERK & MASTER   -425,000   -425,000   -138,811.84   -32,447.49   -231,108.16   45.6%     45560   JUVENILE   COURT CLERK   -1,000,000   -1,000,000   -70,2388.10   -112,690.28   -297,611.90   70.2%     45500   SHERIFF   -70,000	44120 LEASE/RENTALS	-594,458	-594,458	-167,456.50	-28,950.00	-427,001.50 28.2%
44170 MISCELLANEOUS REFUNDS   -341,804   -341,804   -156,152.30   -18,839.21   -185,651.70   45.7%     44530 SALE OF EQUIPMENT   -5,000   -5,000   -61,100.00   .00   56,100.00   1222.0%     44570 CONTRIBUTIONS & GIFTS   0   0   -3,000.00   -3,000.00   -3,000.00   3,000.00   100.0%     44990 OTHER LOCAL REVENUES   -456,355   -456,355   -249,746.16   -42,291.87   -206,608.84   54.7%     45510 COUNTY CLERK   -680,000   -2,100,000   -305,953.50   -63,502.41   -374,046.50   42.8%     45520 CIRCUIT COURT CLERK   -1,700,000   -1,700,000   -797,226.05   -158,530.72   -902,773.95   46.9%     45550 CLERK & MASTER   -425,000   -425,000   -799,654   -15,109.10   -124,003.46   38.0%     45550 JUVENILE COURT CLERK   -70,000   -70,000   -70,000   -70,000   -70,000   -24,809.53   64.6%     45500 SHERIFF   -70,000   -40,000,000   -103,730.95   -363,677.19   -296,969.26   25.8%     45500 SHERIFF   -70,000   -70,000   -70,000   -70,000   -70,000	44140 SALE OF MAPS	-3,000	-3,000	.00	.00	-3,000.00 .0%
44530   SALE OF EQUIPMENT   -5,000   -5,000   -61,100.00   .00   56,100.00   1222.0%     44570   CONTRIBUTIONS & GIFTS   0   -3,000.00   -3,000.00   3,000.00   100.0%     44990   OTHER LOCAL REVENUES   -456,355   -456,355   -49,746.16   -42,291.87   -206,608.84   54.7%     45510   COUNTY CLERK   -2,100,000   -2,100,000   -899,813.50   -152,343.80   -1,200,186.50   42.8%     45520   CIRCUIT COURT CLERK   -680,000   -680,000   -305,953.50   -63,502.41   -374,046.50   45.0%     45540   GENERAL SESSIONS COURT CLERK   -1,700,000   -797,226.05   -158,530.72   -902,773.95   46.9%     45550   CLERK & MASTER   -425,000   -193,891.84   -32,447.49   -231,108.16   45.6%     45580   REGISTER   -1,000,000   -70,000   -702,388.10   -112,690.28   -297,611.90   70.2%     45590   SHERIFF   -70,000   -4,000,000   -1,030,730.95   -63,66.40   -24,809.53   64.6%     4510   JUVENILE SERVICES PROGRAM   -580,011   -249,474.80	44170 MISCELLANEOUS REFUNDS	-341,804	-341,804	-156,152.30	-18,839.21	-185,651.70 45.7%
44570   CONTRIBUTIONS & GIFTS   0   0   -3,000.00   -3,000.00   -3,000.00   100.0%     44990   OTHER LOCAL REVENUES   -456,355   -456,355   -249,746.16   -42,291.87   -206,608.84   54.7%     45510   COUNTY CLERK   -2,100,000   -2,100,000   -899,813.50   -152,343.80   -1,200,186.50   42.8%     45520   CIRCUIT COURT CLERK   -680,000   -680,000   -797,226.05   -158,530.72   -902,773.95   46.9%     45550   CLERK & MASTER   -425,000   -425,000   -193,891.84   -32,447.49   -231,108.16   45.6%     45560   JUVENILE COURT CLERK   -200,000   -700,000   -72,986.54   -15,109.10   -124,003.46   38.0%     45580   REGISTER   -1,000,000   -1,000,000   -72,388.10   -112,690.28   -24,809.53   64.6%     45610   TRUSTEE   -4,000,000   -4,000,000   -1,030,730.95   -363,677.19   -2,969,269.05   25.8%     46110   JUVENILE SERVICES PROGRAM   -580,011   -580,011   -249,474.80   -110,084.14   -330,536.20   43.0%     46230   L	44530 SALE OF EQUIPMENT	-5,000	-5,000	-61,100.00	.00	56,100.00 1222.0%
44990   OTHER LOCAL REVENUES   -456,355   -249,746.16   -42,291.87   -206,608.84   54.7%     45510   COUNTY CLERK   -2,100,000   -2,100,000   -899,813.50   -152,343.80   -1,200,186.50   42.8%     45520   CIRCUIT COURT CLERK   -680,000   -680,000   -305,953.50   -63,502.41   -374,046.50   45.0%     45540   GENERAL SESSIONS COURT CLERK   -1,700,000   -1,700,000   -797,226.05   -158,530.72   -902,773.95   46.9%     45560   JUVENILE COURT CLERK   -425,000   -425,000   -425,000   -425,000   -200,000   -707,2388.10   -112,690.28   -297,611.90   70.2%     45580   REGISTER   -1,000,000   -70,000   -70,000   -45,190.47   -6,666.40   -24,809.53   64.6%     45500   JUVENILE SERVICES PROGRAM   -580,011   -580,011   -249,474.80   -110,084.14   -330,536.20   43.0%     46110   JUVENILE SERVICES PROGRAM   -580,011   -580,011   -249,474.80   -110,084.14   -330,536.20   43.0%     46200   OTHER PUB SAFETY GRAM   0   -1,700   0   0   0<	44570 CONTRIBUTIONS & GIFTS	0	0	-3,000.00	-3,000.00	3,000.00 100.0%
45510   COUNTY CLERK   -2,100,000   -2,100,000   -899,813.50   -152,343.80   -1,200,186.50   42.8%     45520   CIRCUIT COURT CLERK   -680,000   -680,000   -305,953.50   -63,502.41   -374,046.50   45.0%     45540   GENERAL SESSIONS COURT CLERK   -1,700,000   -1770,000   -797,226.05   -158,530.72   -902,773.95   46.9%     45550   CLERK   MASTER   -425,000   -425,000   -193,891.84   -32,447.49   -231,108.16   45.6%     45560   JUVENILE COURT CLERK   -200,000   -200,000   -75,996.54   -15,109.10   -124,003.46   38.0%     45580   REGISTER   -1,000,000   -1,000,000   -70,2388.10   -112,690.28   -297,611.90   70.2%     45590   SHERIFF   -70,000   -70,000   -636,400   -24,600.28   -296,269.05   25.8%     46110   JUVENILE SERVICES PROGRAM   -580,011   -249,474.80   -110,084.14   -330,536.20   43.0%     46210   LAW ENFORCEMENT TRAINING PROG   -65,400   -75,400   .00   .00   -75,400.00   .00     46390   OTHER H	44990 OTHER LOCAL REVENUES	-456,355	-456,355	-249,746.16	-42,291.87	-206,608.84 54.7%
45520   CIRCUIT COURT CLERK   -680,000   -305,953.50   -63,502.41   -374,046.50   45.0%     45540   GENERAL SESSIONS COURT CLERK   -1,700,000   -1,700,000   -797,226.05   -158,530.72   -902,773.95   46.9%     45550   CLERK & MASTER   -425,000   -425,000   -193,891.84   -32,447.49   -231,108.16   45.6%     45550   JUVENILE COURT CLERK   -200,000   -200,000   -75,996.54   -15,109.10   -124,003.46   38.0%     45580   REGISTER   -1,000,000   -1,000,000   -702,388.10   -112,690.28   -297,611.90   70.2%     45590   SHERIFF   -70,000   -40,000,000   -1,30,730.95   -363,677.19   -2,969,269.05   25.8%     4510   JUVENILE SERVICES PROGRAM   -580,011   -580,011   -249,474.80   -110,084.14   -330,536.20   43.0%     46210   LAW ENFORCEMENT TRAINING PROG   -65,400   -75,400   .00   .00   .075,400.00   .00   .00   .00   .00   .00   .00   .00   .00   .00   .00   .00   .00   .00   .00   .00   .00 <td>45510 COUNTY CLERK</td> <td>-2,100,000</td> <td>-2,100,000</td> <td>-899,813.50</td> <td>-152,343.80</td> <td>-1,200,186.50 42.8%</td>	45510 COUNTY CLERK	-2,100,000	-2,100,000	-899,813.50	-152,343.80	-1,200,186.50 42.8%
45540 GENERAL SESSIONS COURT CLERK   -1,700,000   -1,700,000   -797,226.05   -158,530.72   -902,7/3.95   46.9%     45550 CLERK & MASTER   -425,000   -425,000   -193,891.84   -32,447.49   -231,108.16   45.6%     45560 JUVENILE COURT CLERK   -200,000   -200,000   -75,996.54   -15,109.10   -124,003.46   38.0%     45580 REGISTER   -1,000,000   -1,000,000   -702,388.10   -112,690.28   -297,611.90   70.2%     45590 SHERIFF   -70,000   -70,000   -45,190.47   -6,366.40   -24,809.53   64.6%     45610 TRUSTEE   -4,000,000   -4,000,000   -1,030,730.95   -363,677.19   -2,969,269.05   25.8%     46110 JUVENILE SERVICES PROGRAM   -580,011   -580,011   -249,474.80   -110,084.14   -330,536.20   43.0%     46210 LAW ENFORCEMENT TRAINING PROG   -65,400   -75,400   0   .00	45520 CIRCUIT COURT CLERK	-680,000	-680,000	-305,953.50	-63,502.41	-374,046.50 45.0%
45550   CLERK & MASTER   -425,000   -425,000   -193,891.84   -32,447.49   -231,108.16   45.6%     45560   JUVENILE   COURT CLERK   -200,000   -200,000   -75,996.54   -15,109.10   -124,003.46   38.0%     45580   REGISTER   -1,000,000   -1,000,000   -702,388.10   -112,690.28   -27,611.90   70.2%     45590   SHERIFF   -70,000   -45,190.47   -6,366.40   -24,809.53   64.6%     45610   TRUSTEE   -4,000,000   -4,000,000   -1,030,730.95   -363,677.19   -2,969,269.05   25.8%     46110   JUVENILE   SERVICES   PROGRAM   -580,011   -580,011   -249,474.80   -110,084.14   -330,536.20   43.0%     46210   LAW   ENFORCEMENT TRAINING PROG   -65,400   -75,400   .00   .00   -75,400.00   .0%     46290   OTHER   PUB SAFETY GRANT   -130,000   -143,000   -50,288.46   -20,449.94   -92,791.54   35.1%     4630   LITTER   PROGRAM   -91,300   -91,300   -5,490.86   -3,592.40   -85,809.14   6.0% <td>45540 GENERAL SESSIONS COURT CLERK</td> <td>-1,700,000</td> <td>-1,700,000</td> <td>-797,226.05</td> <td>-158,530.72</td> <td>-902,773.95 46.9%</td>	45540 GENERAL SESSIONS COURT CLERK	-1,700,000	-1,700,000	-797,226.05	-158,530.72	-902,773.95 46.9%
45560JUVENILE COURT CLERK $-200,000$ $-720,000$ $-75,996.54$ $-15,109.10$ $-124,003.46$ $38.0\%$ 45580REGISTER $-1,000,000$ $-1,000,000$ $-702,388.10$ $-112,690.28$ $-297,611.90$ $70.2\%$ 45590SHERIFF $-70,000$ $-70,000$ $-45,190.47$ $-6,566.40$ $-24,809.53$ $64.6\%$ 45610TRUSTEE $-4,000,000$ $-4,000,000$ $-1,030,730.95$ $-363,677.19$ $-2,969,269.05$ $25.8\%$ 46110JUVENILE SERVICES PROGRAM $-580,011$ $-580,011$ $-249,474.80$ $-110,084.14$ $-330,536.20$ $43.0\%$ 46210LAWENFORCEMENT TRAINING PROG $-65,400$ $-75,400$ $00$ $00$ $-75,400.00$ $00$ 46290OTHER PUB SAFETY GRANT $0$ $-1,700$ $-1,700.00$ $00$ $00$ $00$ $00$ 46390OTHER HEALTH & WELFARE GRANT $-130,000$ $-143,000$ $-50,208.46$ $-20,449.94$ $-92,791.54$ $35.1\%$ 46430LITTER PROGRAM $-91,300$ $-91,300$ $-5,490.86$ $-3,592.40$ $-85,809.14$ $6.0\%$	45550 CLERK & MASTER	-425,000	-425,000	-193,891.84	-32,447.49	-231,108.16 45.6%
45580 REGISTER $-1,000,000$ $-702,388.10$ $-112,690.28$ $-297,611.90$ $70.2%$ $45590$ SHERIFF $-70,000$ $-70,000$ $-45,190.47$ $-6,366.40$ $-24,809.53$ $64.6%$ $45610$ TRUSTEE $-4,000,000$ $-4,000,000$ $-1,30,730.95$ $-363,677.19$ $-2,969,269.05$ $25.8%$ $46110$ JUVENILE SERVICES PROGRAM $-580,011$ $-580,011$ $-249,474.80$ $-110,084.14$ $-330,536.20$ $43.0%$ $46210$ LAW ENFORCEMENT TRAINING PROG $-65,400$ $-75,400$ $.00$ $.00$ $-75,400.00$ $.0%$ $46290$ OTHER PUB SAFETY GRANT $0$ $-1,700$ $-1,700.00$ $.00$ $100.0%$ $46300$ LITTER PROGRAM $-91,300$ $-91,300$ $-5,490.86$ $-3,592.40$ $-85,809.14$ $6.0%$	45560 JUVENILE COURT CLERK	-200,000	-200,000	-75,996.54	-15,109.10	-124,003.46 38.0%
45590   SHERIFF   -70,000   -70,000   -45,190.47   -6,366.40   -24,809.53   64.6%     45610   TRUSTEE   -4,000,000   -4,000,000   -1,030,730.95   -363,677.19   -2,969,269.05   25.8%     46110   JUVENILE SERVICES PROGRAM   -580,011   -580,011   -249,474.80   -110,084.14   -330,536.20   43.0%     46210   LAW ENFORCEMENT TRAINING PROG   -65,400   -75,400   .00   .00   .00   .00     46290   OTHER   HEALTH & WELFARE   GRANT   0   -1,700   .00	45580 REGISTER	-1,000,000	-1,000,000	-702,388.10	-112,690.28	-297,611.90 70.2%
45610 TRUSTEE   -4,000,000   -4,000,000   -1,030,730.95   -363,677.19   -2,969,269.05   25.8%     46110 JUVENILE SERVICES PROGRAM   -580,011   -580,011   -249,474.80   -110,084.14   -330,536.20   43.0%     46210 LAW ENFORCEMENT TRAINING PROG   -65,400   -75,400   .00   .00   .00   .00   .00     46290 OTHER PUB SAFETY GRANT   0   -1,700   -1,700.00   .	45590 SHERIFF	-70,000	-70,000	-45,190.47	-6,366.40	-24,809.53 64.6%
46110 JUVENILE SERVICES PROGRAM   -580,011   -580,011   -249,474.80   -110,084.14   -330,536.20   43.0%     46210 LAW ENFORCEMENT TRAINING PROG   -65,400   -75,400   .00   .00   -75,400.00   .0%     46290 OTHER PUB SAFETY GRANT   0   -1,700   -1,700.00   .00	45610 TRUSTEE	-4,000,000	-4,000,000	-1,030,730.95	-363,677.19	-2,969,269.05 25.8%
46210   LAW ENFORCEMENT TRAINING PROG   -65,400   -75,400   .00   -75,400.00   .0%     46290   OTHER   PUB SAFETY GRANT   0   -1,700   -1,700.00   .00   .00   100.0%     46390   OTHER   HEALTH & WELFARE   GRANT   -130,000   -143,000   -50,208.46   -20,449.94   -92,791.54   35.1%     46430   LITTER   PROGRAM   -91,300   -91,300   -5,490.86   -3,592.40   -85,809.14   6.0%	46110 JUVENILE SERVICES PROGRAM	-580,011	-580,011	-249,474.80	-110,084.14	-330,536.20 43.0%
46290 OTHER PUB SAFETY GRANT 0 -1,700 -1,700.00 .00 .00 100.0% 46390 OTHER HEALTH & WELFARE GRANT -130,000 -143,000 -50,208.46 -20,449.94 -92,791.54 35.1% 46430 LITTER PROGRAM -91,300 -91,300 -5,490.86 -3,592.40 -85,809.14 6.0%	46210 LAW ENFORCEMENT TRAINING PROG	-65,400	-75,400	.00	.00	-75,400.00 .0%
46390 OTHER HEALTH & WELFARE GRANT -130,000 -143,000 -50,208.46 -20,449.94 -92,791.54 35.1% 46430 LITTER PROGRAM -91,300 -91,300 -5,490.86 -3,592.40 -85,809.14 6.0%	46290 OTHER PUB SAFETY GRANT	0	-1,700	-1,700.00	.00	.00 100.0%
46430 LITTER PROGRAM -91,300 -91,300 -5,490.86 -3,592.40 -85,809.14 6.0%	46390 OTHER HEALTH & WELFARE GRANT	-130,000	-143,000	-50,208.46	-20,449,94	-92,791,54 35,1%
	46430 LITTER PROGRAM	-91,300	-91,300	-5,490.86	-3,592.40	-85,809,14 6.0%
46490 OTHER PUBLIC SAFETY GRANTS 0 -23,380 .00 .00 -23,380.00 .0%	46490 OTHER PUBLIC SAFETY GRANTS	0	-23,380	.00	.00	-23,380.00 .0%

FOR 2023 06

JOURNAL DETAIL 2023 1 TO 2023 6

munis

a tyler erp solutio

	ORIGINAL	REVISED	ACTUAL YTD	ACTUAL MTD	REMAINING	PCT
	ESTIM REV	EST REV	REVENUE	REVENUE	REVENUE	COLL
46810 FLOOD CONTROL 46830 BEER TAX 46835 VEHICLE CERTIFICATE OF TITLE 46840 ALCOHOLIC BEVERAGE TAX 46851 STATE REVENUE SHARING - T.V.A 46852 REVENUE SHARING - TELECOM 46855 SHARED SPRTS GAMING PRIVILEGE 46890 PRISONER TRANSPORTATION 46915 CONTRACTED PRISONER BOARDING 46960 REGISTRAR'S SALARY SUPPLEMENT 46980 OTHER STATE GRANTS 46990 OTHER STATE GRANTS 46990 OTHER STATE GRANTS 47235 HOMELAND SECURITY GRANTS 47700 ASSET FORFEITURE FUNDS 47990 OTHER DIRECT FEDERAL REVENUE 48130 CONTRIBUTIONS 48140 CONTRACTED SERVICES 48610 DONATIONS 49700 INSURANCE RECOVERY 49800 OPERATING TRANSFERS	$\begin{array}{r} -200,000\\ 0\\ -15,000\\ -260,000\\ -15,164\\ -3,458,402\\ -35,000\\ -74,350\\ -54,638\\ -292,000\end{array}$	$\begin{array}{r} -500\\ -18,000\\ -27,000\\ -250,000\\ -250,000\\ -1,828,069\\ -200,000\\ 0\\ -15,000\\ -260,000\\ -15,164\\ -4,889,502\\ -88,561\\ -215,089\\ -242,464\\ -292,000\\ -570,000\\ -570,000\\ -570,000\\ -54,110\\ 0\\ -140,534\end{array}$	-3,536.25 -10,442.57 -11,590.00 -201,075.98 -540,417.14 -109,523.04 -31,631.04 -3,535.80 -227,058.00 -3791.00 -905,763.01 -345,221.38 -9,198.05 -31,773.20 -12,975.68 -158,230.80 -40,836.50 -119,375.59 -73,741.57 -112,194.98 .00	$\begin{array}{r} & 00\\ & 00\\ -2, 194.80\\ -848.43\\ & 00\\ -22, 441.43\\ & 00\\ -401.47\\ -103, 238.00\\ -386, 929.63\\ -4, 138.67\\ & 00\\ -386, 929.63\\ -4, 138.67\\ -4, 138.67\\ & 00\\ -6, 839.98\\ -3, 637.24\\ -153, 761.94\\ & 00\\ -21, 677.94\\ -59, 655.90\\ -9, 300.84\\ & 00\end{array}$	$\begin{array}{c} 3,036.25\\ -7,557.43\\ -15,410.00\\ -48,924.02\\ -1,287,651.86\\ -90,476.96\\ 31,631.04\\ -11,464.20\\ -32,942.00\\ -11,373.00\\ -3,983,738.99\\ 256,660.38\\ -205,890.95\\ -210,690.80\\ -279,024.32\\ -411,769.20\\ -240,036.50\\ -144,624.41\\ 19,631.57\\ 112,194.98\\ -140,534.00\\ \end{array}$	707.3% 58.0% 42.9% 80.4% 29.6% 54.8% 100.0% 23.6% 87.3% 25.0% 18.5% 389.8% 4.3% 13.1% 4.4% 27.8% 14.5% 14.5% 136.3% 100.0% .0%
		110 200 430	-20,230,417.29	-3 094 927 56	-90,060,021.71	18.3%
40120 TRUSTEE'S COLLECTIONS - PYR 40125 TRUSTEE COLLECTIONS - BANKRUP 40130 CIRCUIT/CHANCERY COLLECT-PYR 40140 INTEREST & PENALTY 40270 BUSINESS TAX 40280 MINERAL SEVERANCE TAX 40320 BANK EXCISE TAX 44170 MISCELLANEOUS REFUNDS 44530 SALE OF EQUIPMENT 46410 BRIDGE PROGRAM 46410 STATE ATD PROCRAM	-120,000 -284,440 -28,143 -20,000 0 -350,000 -400,000	-124,345	-502,611,42 -38,985,91 -1,608,99 -16,915,99 -11,712,96 -19,861,26 -120,559,42 .00 -11,791,17 -73,223,00 .00 -1,960,713,44 -60,755.83	$\begin{array}{r} .00\\ .00\\ .00\\ .00\\ .00\\ -2,423.22\\ .00\\ .00\\ -2,891.30\\ -24,860.00\\ .00\\ .00\\ .00\\ .00\\ .00\\ .00\\ .00$	$\begin{array}{r} -5,665,388.58\\ -69,014.09\\ -1,391.01\\ -33,084.01\\ -29,612.04\\ -100,138.74\\ -163,880.58\\ -28,143.00\\ -8,208.83\\ 73,223.00\\ -1,447,645.00\\ -400,000.00\\ -1,951,286.56\\ -63,589.17\\ 280,000\\ -70,000,00\\ -63,000\\ -63,000\\ -63,000\\ -1,951,286.56\\ -63,589.17\\ -28,000,00\\ -63,000\\ -6$	$\begin{array}{c} 8.1\% \\ 36.1\% \\ 53.6\% \\ 33.8\% \\ 28.3\% \\ 16.6\% \\ 42.4\% \\ .0\% \\ 59.0\% \\ 100.0\% \\ .0\% \\ .0\% \\ 50.1\% \\ 48.9\% \\ 0\% \end{array}$
46920 GASOLINE & MOTOR FUEL TAX 46930 PETROLEUM SPECIAL TAX 46980 OTHER STATE GRANTS 49700 INSURANCE RECOVERY	-124,345 0 -3,000		-60,755.83	-12,151.14 .00 -9,652.00	-63,589.17 -280,000.00 7,862.00	48.9 .0 362.1



JOURNAL DETAIL 2023 1 TO 2023 6

	ORIGINAL ESTIM REV	REVI <b>S</b> ED EST REV	ACTUAL YTD REVENUE	ACTUAL MTD REVENUE	REMAINING PCT REVENUE COLL
TOTAL GENERAL ROADS	-11,612,253	-12,989,898	-2,829,601.39	-442,292.23	-10,160,296.61 21.8%
151 debt service					
40110 CURRENT PROPERTY TAX 40120 TRUSTEE'S COLLECTIONS - PYR 40125 TRUSTEE COLLECTIONS - BANKRUP 40130 CIRCUIT/CHANCERY COLLECT-PYR 40140 INTEREST & PENALTY 40163 PMTS IN LIEU OF TAXES - OTHER 40210 LOCAL OPTION SALES TAX 40250 LITIGATION TAX - GENERAL 40266 LITIGATION TAX - GENERAL 40266 LITIGATION TAX - JAIL/WH/CH 40270 BUSINESS TAX 40285 ADEQUATE FACILITIES TAX 40320 BANK EXCISE TAX 4110 INTEREST EARNED 44990 OTHER LOCAL REVENUES 49800 OPERATING TRANSFERS	$\begin{array}{r} -38,550,000\\ -650,000\\ -20,000\\ -200,000\\ -200,000\\ -640,933\\ -225,000\\ -300,000\\ -120,000\\ -120,000\\ -120,000\\ -175,000\\ -196,324\\ -6,432,721\end{array}$	$\begin{array}{r} -38,550,000\\ -650,000\\ -20,000\\ -250,000\\ -200,000\\ -640,933\\ -225,000\\ -300,000\\ -120,000\\ -120,000\\ -175,000\\ -175,000\\ -500,000\\ -196,324\\ -6,432,721\end{array}$	$\begin{array}{r} -3,141,345.25\\ -245,493.81\\ -10,056.55\\ -105,724.91\\ -75,357.67\\ 00\\ -302,464.83\\ -153,120.89\\ -165,298.21\\ -19,861.26\\ -1,290,000.00\\ -734,742.65\\ 00\\ -7,125.00\end{array}$	.00 .00 .00 .00 .00 .00 .00 -58,778.33 -28,507.26 -30,210.90 -2,423.22 -130,000.00 -107,814.60 .00	$\begin{array}{ccccccc} -35,408,654.75 & 8.1\% \\ -404,506.19 & 37.8\% \\ -9,943.45 & 50.3\% \\ -144,275.09 & 42.3\% \\ -124,642.33 & 37.7\% \\ -640,933.00 & .0\% \\ 77,464.83 & 134.4\% \\ -96,879.11 & 61.2\% \\ -134,701.79 & 55.1\% \\ -100,138.74 & 16.6\% \\ -1,010,000.00 & 56.1\% \\ -175,000.00 & .0\% \\ 234,742.65 & 146.9\% \\ -196,324.00 & .0\% \\ -6,425,596.00 & .1\% \end{array}$
TOTAL DEBT SERVICE	-50,809,978	-50,809,978	-6,250,591.03	-357,734.31	-44,559,386.97 12.3%
171 CAPITAL PROJECTS					
40110 CURRENT PROPERTY TAX 40120 TRUSTEE'S COLLECTIONS - PYR 40125 TRUSTEE COLLECTIONS - BANKRUP 40130 CIRCUIT/CHANCERY COLLECT-PYR 40140 INTEREST & PENALTY 40220 HOTEL/MOTEL TAX 40240 WHEEL TAX 40320 BANK EXCISE TAX 44110 INTEREST EARNED 44170 MISCELLANEOUS REFUNDS 46980 OTHER STATE GRANTS 47590 OTHER FEDERAL THROUGH STATE 48130 CONTRIBUTIONS 48610 DONATIONS 49100 BOND PROCEEDS 49410 PREMIUM ON DEBT SOLD	0 -1,000,000 0	-150,000 -4,500 -45,000 -40,000 -1,750,000 -5,000,000 -5,000 -5,000 -14,500,000 -1,000,000 -1,000,000	$\begin{array}{r} -837,667.36\\ -64,190.22\\ -2,681.75\\ -28,193.31\\ -18,438.64\\ -1,075,016.39\\ -3,299,279.89\\ 0\\ 0\\ -1,402,062.88\\ -69,000.00\\ -1,260.52\\ -735,000.00\\ -250.00\\ -29,000,000.00\\ -2,372,737.95\end{array}$	.00 .00 .00 .00 .00 -553,830.92 .00 -312,676.78 .00 .00 .00 .00 .00 .00	$\begin{array}{cccccccccccccccccccccccccccccccccccc$

FOR 2023 06



FOR 2023 06					JOURNAL DETAIL 2023 1 TO	2023 6
	ORIGINAL ESTIM REV	REVISED EST REV	ACTUAL YTD REVENUE	ACTUAL MTD REVENUE	REMAINING REVENUE	PCT COLL
49800 OPERATING TRANSFERS	-10,415,000	-10,415,000	.00	.00	-10,415,000.00	.0%
TOTAL CAPITAL PROJECTS	-49,739,500	-63,739,500	-52,905,778.91	-866,507.70	-10,833,721.09	83.0%
266 WORKER'S COMPENSATION						
44170 MISCELLANEOUS REFUNDS 49800 OPERATING TRANSFERS	0 -787,100	0 -787,100	-760.64 -787,111.00	.00	760.64 11.00	100.0% 100.0%
TOTAL WORKER'S COMPENSATION	-787,100	-787,100	-787,871.64	.00	771.64	100.1%
GRAND TOTAL	220,737,064-	238,616,915	-83,004,260.26	-4,761,461.80	-155,612,654.74	34.8%
	** END OF REPO	RT - Generat	ted by Mariel Lo	pez-Gonzalez **		

JOURNAL DETAIL 2023 1 TO 2023 6

	ORIGINAL APPROP	REVISED BUDGET	YTD EXPENDED	MTD EXPENDED	ENCUMBRANCES	AVAILABLE BUDGET	PCT USED
101 COUNTY GENERAL							
101 COUNTY GENERAL 51100 COUNTY COMMISSION 51210 BOARD OF EQUALIZATION 51220 BEER BOARD 51240 OTHER BOARDS & COMMITTEES 51300 COUNTY MAYOR 51310 HUMAN RESOURCES 51400 COUNTY ATTORNEY 51500 ELECTION COMMISSION 51600 REGISTER OF DEEDS 51720 PLANNING 51730 BUILDING 51750 CODES COMPLIANCE 51760 GEOGRAPHICAL INFO SYSTEMS 51800 COUNTY BUILDINGS 51810 FACILITIES 51900 OTHER GENERAL ADMINISTRATION 51910 ARCHIVES 52100 ACCOUNTS & BUDGETS 52200 PURCHASING 52200 PURCHASING 52300 PROPERTY ASSESSOR'S OFFICE 52400 COUNTY TRUSTEES OFFICE 52500 COUNTY CLERK'S OFFICE 52600 INFORMATION SYSTEMS 52900 OTHER FINANCE 53100 CIRCUIT COURT 53300 GENERAL SESSIONS COURT 53300 GENERAL SESSIONS COURT 53300 DISTRICT ATTORNEY GENERAL 53610 OFFICE OF PUBLIC DEFENDER 53700 JUVENILE COURT 53600 DISTRICT ATTORNEY GENERAL 53610 OFFICE OF PUBLIC DEFENDER 53700 JUDICIAL COMMISSIONERS 53800 VETERANS' TREATMENT COURT 53900 OTHER ADMINISTRATION/ JUSTICE 53910 ADULT PROBATION SERVICES 54110 SHERIFF'S DEPARTMENT 54120 SPECIAL PATROLS 54150 DRUG ENFORCEMENT 54160 SEXUAL OFFENDER REGISTRY 54210 JAIL	$\begin{array}{c} 418,036\\ 11,128\\ 5,693\\ 6,890\\ 647,891\\ 1,264,303\\ 250,000\\ 927,846\\ 635,906\\ 459,283\\ 629,014\\ 1,247,986\\ 295,215\\ 474,940\\ 3,475,503\\ 1,350,923\\ 506,377\\ 945,238\\ 2,252,979\\ 922,890\\ 3,549,121\\ 4,305,901\\ 61,300\\ 4,266,976\\ 693,100\\ 70,000\\ 807,284\\ 1,709,428\\ 84,750\\ 430,610\\ 530,827\\ 1,327,313\\ 332,750\\ 430,610\\ 530,827\\ 1,327,313\\ 332,750\\ 430,610\\ 530,827\\ 1,327,313\\ 332,750\\ 430,610\\ 530,827\\ 1,327,313\\ 332,750\\ 430,610\\ 530,827\\ 1,327,313\\ 332,750\\ 430,610\\ 530,827\\ 1,327,313\\ 332,750\\ 430,610\\ 530,827\\ 1,327,313\\ 332,750\\ 430,610\\ 530,827\\ 1,327,313\\ 332,750\\ 430,610\\ 530,827\\ 1,327,313\\ 332,750\\ 430,610\\ 530,827\\ 1,327,313\\ 332,750\\ 430,610\\ 530,827\\ 1,327,313\\ 332,750\\ 430,610\\ 530,827\\ 1,327,313\\ 332,750\\ 430,610\\ 530,827\\ 1,327,313\\ 332,750\\ 430,610\\ 530,827\\ 1,327,313\\ 332,750\\ 430,610\\ 530,827\\ 1,327,313\\ 332,750\\ 430,610\\ 530,827\\ 1,327,313\\ 332,750\\ 430,610\\ 530,827\\ 1,327,313\\ 332,750\\ 430,610\\ 530,827\\ 1,327,313\\ 332,750\\ 430,610\\ 530,827\\ 1,327,313\\ 332,750\\ 430,610\\ 530,827\\ 1,327,90\\ 430,610\\ 530,827\\ 1,327,90\\ 430,610\\ 530,827\\ 1,327,313\\ 332,750\\ 430,610\\ 530,827\\ 1,327,313\\ 332,750\\ 430,610\\ 530,827\\ 1,327,313\\ 332,750\\ 430,610\\ 530,827\\ 1,327,313\\ 332,750\\ 430,610\\ 530,827\\ 1,327,313\\ 332,750\\ 430,610\\ 530,827\\ 1,327,313\\ 332,750\\ 430,610\\ 530,827\\ 1,327,313\\ 332,750\\ 430,610\\ 530,827\\ 1,327,313\\ 332,750\\ 430,610\\ 530,827\\ 1,327,313\\ 332,750\\ 430,610\\ 530,827\\ 1,327,313\\ 332,750\\ 430,610\\ 530,827\\ 1,327,312\\ 332,750\\ 430,610\\ 530,827\\ 1,327,312\\ 332,750\\ 430,610\\ 530,827\\ 1,327,312\\ 332,750\\ 430,610\\ 530,827\\ 1,327\\ 530,827\\ 1,327,90\\ 430,844\\ 308,449\\ 70,000\\ 14,000\\ 14,000\\ 340,828\\ 340,8$	$\begin{array}{c} 419,166\\ 11,128\\ 5,693\\ 6,890\\ 648,012\\ 1,444,257\\ 2,178,973\\ 669,771\\ 459,283\\ 629,929\\ 1,248,082\\ 455,215\\ 481,095\\ 3,639,642\\ 1,363,151\\ 541,105\\ 960,806\\ 2,505,403\\ 928,771\\ 3,551,599\\ 4,503,711\\ 71,849\\ 4,270,348\\ 693,100\\ 71,041\\ 850,475\\ 1,815,069\\ 91,775\\ 7,313\\ 332,894\\ 443,610\\ 533,107\\ 1,340,800\\ 17,438,630\\ 4,416,545\\ 70,166\\ 14,000\\ \end{array}$	$150, 192.70 \\ 484.44 \\ 1,020.97 \\ 1,719.52 \\ 311,300.68 \\ 537,274.88 \\ 2,290.00 \\ 521,825.27 \\ 316,460.65 \\ 227,550.90 \\ 307,536.67 \\ 634,950.82 \\ 193,882.20 \\ 238,703.38 \\ 1,871,154.74 \\ 614,458.24 \\ 236,791.36 \\ 431,380.70 \\ 224,648.11 \\ 961,366.49 \\ 408,513.36 \\ 1,710,338.12 \\ 2,459,262.58 \\ 18,775.71 \\ 2,064,407.20 \\ 321,157.95 \\ 22,421.18 \\ 414,227.99 \\ 857,157.67 \\ 32,929.12 \\ 7,200.50 \\ 158,749.85 \\ 222,836.38 \\ 176,240.60 \\ 471,132.57 \\ 8,377,318.72 \\ 2,239,499.84 \\ .00 \\ 2,403.95 \\ \end{array}$	$\begin{array}{c} 23,202.69\\ .00\\ .00\\ 429.69\\ 67,606.82\\ 68,363.76\\ 0.00\\ 52,614.26\\ 54,277.70\\ 7,253.13\\ 65,185.37\\ 136,039.28\\ .00\\ 44,087.38\\ 242,191.92\\ 104,700.00\\ 33,646.41\\ 100,364.61\\ 41,149.26\\ 176,531.64\\ 70,732.76\\ 331,897.68\\ 297,676.89\\ .00\\ 415,666.14\\ 58,999.12\\ 3,113.46\\ 84,953.07\\ 177,362.14\\ 11,021.23\\ 615.04\\ 33,420.32\\ 45,142.89\\ 59,984.53\\ 98,695.78\\ 1,875,793.99\\ 488,955.75\\ .00\\ 668.64\end{array}$	$\begin{array}{c} 15,990.33\\ .00\\ .00\\ .00\\ 4,632.58\\ 249,291.12\\ .00\\ 13,993.32\\ 51,261.80\\ .00\\ 4,842.93\\ 3,060.95\\ 188,913.08\\ 32,304.04\\ 429,822.94\\ 4,980.89\\ 4,181.33\\ 6,431.78\\ 6,381.12\\ 354,145.75\\ 49,825.68\\ 23,921.54\\ 383,651.20\\ .00\\ 18,111.36\\ .30\\ .30\\ 12,40.27\\ 41,334.79\\ .00\\ 1,240.27\\ 41,334.79\\ .00\\ 1,240.27\\ 41,334.79\\ .00\\ 28,463.43\\ 1,386,083.83\\ .37,628.14\\ 44,979.95\\ .298.99\end{array}$	$\begin{array}{c} 252,982.97\\ 10,643.56\\ 4,672.03\\ 5,170.48\\ 332,078.46\\ 657,690.28\\ 259,446.77\\ 1,643,154.51\\ 302,048.55\\ 231,732.10\\ 317,549.48\\ 610,069.82\\ 72,419.72\\ 210,087.33\\ 1,338,664.59\\ 743,711.39\\ 300,132.43\\ 522,991.52\\ 178,357.20\\ 1,189,890.50\\ 470,432.33\\ 1,817,339.52\\ 1,660,797.12\\ 53,072.81\\ 2,187,829.54\\ 371,942.05\\ 475,445.09\\ 805,958.50\\ 48,689.22\\ 112.50\\ 172,904.10\\ 179,438.83\\ 356,866.40\\ 841,204.46\\ 7,675,227.62\\ 2,139,417.02\\ 25,186.35\\ 11,297.06\\ \end{array}$	39.6% 4.4% 25.0% 48.8% 24.6% 499.5% 499.5% 454.9% 456.32% 456.4% 556.4% 556.4% 556.4% 556.4% 557.4%
54210 JAIL	16,987,635	18,199,349	8,269,789.60	1,541,324.84	2,229,069.34	7,700,489.79	57.7%

FOR 2023 06

FOR 2023 06

JOURNAL DETAIL 2023 1 TO 2023 6

	ORIGINAL	REVISED		The second second		AVAILABLE	PCT
	APPROP	BUDGET	YTD EXPENDED	MTD EXPENDED	ENCUMBRANCES	BUDGET	USED
54220 WORKHOUSE 54230 COMMUNITY CORRECTIONS 54240 JUVENILE SERVICES 54310 FIRE PREVENTION & CONTROL 54410 EMERGENCY MANAGEMENT 54490 OTHER EMERGENCY MANAGEMENT 54490 OTHER EMERGENCY MANAGEMENT 5410 HEALTH DEPARTMENT 55110 HEALTH DEPARTMENT 55120 RABIES & ANIMAL CONTROL 55130 AMBULANCE SERVICE 55190 OTHER LOCAL HLTH SRVCS (WIC) 55390 APPROPRIATION TO STATE 55590 OTHER LOCAL WELFARE SERVICES 55900 OTHER PUBLIC HEALTH & WELFARE 56500 LIBRARIES 56700 PARKS & FAIR BOARDS 56900 OTHER SOCIAL, CULTURAL & REC 57100 AGRICULTURAL EXTENSION SERVIC 57300 FOREST SERVICE 57500 SOIL CONSERVATION 58110 TOURISM 58120 INDUSTRIAL DEVELOPMENT 58200 AIRPORT 58300 VETERAN'S SERVICES 58400 OTHER CHARGES 58500 CONTRIBUTION TO OTHER AGENCIE 58600 EMPLOYEE BENEFITS 58900 MISC-CONT RESERVE 64000 LITTER & TRASH COLLECTION 99100 OPERATING TRANSFERS	1,708,311 15,518,661 2,983,472 156,123 20,825 25,000 2,181,380 3,023,367 9,688 480,423 2,000 64,083 1,825,000 2,152,625	1,782,524 15,533,503 3,093,700 156,123 20,825 25,000 2,271,380 3,138,140 9,748 481,402 2,000 64,083 1,825,000 2,125,625 442,430 634,833 3,051,966 2,731,500 7,103,000	$\begin{array}{c} 858, 156.55\\ 314, 763.55\\ 173, 090.22\\ 201, 020.80\\ 316, 200.69\\ 840.00\\ 160, 940.00\\ 82, 051.74\\ 793, 741.12\\ 7, 537, 948.32\\ 1, 123, 509.58\\ .00\\ 5, 300.00\\ .00\\ 1, 090, 690.00\\ 1, 160, 081.49\\ 1, 689.53\\ 104, 136.41\\ 2, 000.00\\ 33, 409.08\\ 1, 572, 271.47\\ 1, 294, 962.28\\ 331, 821.00\\ 324, 748.76\\ 1, 550, 565.90\\ 714, 871.45\\ 274, 910.38\\ \end{array}$	MTD EXPENDED 177,221.93 62,537.16 38,238.00 27,200.43 63,334.63 840.00 52,400.00 12,657.92 146,590.20 1,515,488.38 223,410.87 .00 1,000.00 .00 238,397.88 385.73 3,702.00 .00 7,035.13 225,479.87 802,216.50 110,607.00 64,395.65 .00 29,041.45 25,586.21	$\begin{array}{c} 264,102.28\\42,998.38\\1,869.19\\36,703.72\\411.39\\.00\\14,500.00\\2,745.00\\115,958.47\\559,539.44\\.00\\100.00\\.00\\100.00\\.00\\302,855.27\\277.16\\32,248.99\\.00\\272.00\\.00\\33,371.64\\.00\\.00\\.00\\.00\\.00\\.00\\.00\\.00\\.00\\.0$	BUDGET 1,042,024.84 298,110.65 145,921.95 443,397.74 310,680.42 130,701.00 334,560.00 198,566.26 872,824.78 7,436,015.45 1,970,190.42 156,123.00 15,425.00 15,425.00 1,180,690.00 1,180,690.00 1,675,203.22 7,781.31 345,017.03 .00 30,401.92 252,728.53 857,662.72 110,609.00 306,712.60 1,501,400.10 2,016,628.55 6,828,089.62	USED 51.9% 54.5% 54.5% 34.9% 50.5% .6% 34.4% 29.9% 51.0% 52.1% 36.3% .0% 25.9% .0% 48.0% 46.6% 20.2% 28.3% 100.0% 52.6% 86.2% 51.7% 50.8% 26.2% 3.9%
58900 MISC-CONT RESERVE 64000 LITTER & TRASH COLLECTION 99100 OPERATING TRANSFERS	15,000 183,027 654,440	15,000 183,027 654,440	.00 102,091.14 654,440.00	00. 17,670.97 .00	.00 .00 .00	15,000.00 80,935.86 .00	.0% 55.8% 100.0%
TOTAL COUNTY GENERAL		128,729,479	56,799,607.07	10,659,106.10	7,169,140.20	64,760,732.21	49.7%
131 GENERAL ROADS							
61000 ADMINISTRATION 62000 HIGHWAY & BRIDGE MAINTENANCE 63100 OPERATION & MAINT OF EQUIPMEN 63600 TRAFFIC CONTROL 65000 OTHER CHARGES 66000 EMPLOYEE BENEFITS 68000 CAPITAL OUTLAY	736,098 8,056,227 1,426,167 728,535 629,480 59,000 2,700,000	736,148 8,517,213 1,436,142 731,662 629,758 559,000 6,278,752	321,313.39 3,709,027.37 700,342.94 351,709.12 198,097.19 15,831.03 1,612,407.68	64,348.88 426,767.53 74,418.33 65,903.50 659.86 .00 44,446.30	14,619.82 314,688.22 74,807.43 74,467.52 6,640.41 .00 3,938,379.40	400,214.79 4,493,497.61 660,992.08 305,485.63 425,020.34 543,168.97 727,964.98	45.6% 47.2% 54.0% 58.2% 32.5% 2.8% 88.4%



FOR 2023 06					JOURNAL DET	AIL 2023 1 TO	2023 6
	ORIGINAL APPROP	REVISED BUDGET	YTD EXPENDED	MTD EXPENDED	ENCUMBRANCES	AVAILABLE BUDGET	PCT USED
TOTAL GENERAL ROADS	14,335,507	18,888,676	6,908,728.72	676,544.40	4,423,602.80	7,556,344.40	60.0%
151 DEBT SERVICE							
82110 PRINCIPAL-GENERAL GOVERNMENT 82130 PRINCIPAL-EDUCATION 82210 INTEREST-GENERAL GOVERNMENT 82230 INTEREST-EDUCATION 82310 OTHER DEBT SERV-COUNTY GOVT 82330 OTHER DEBT SERVEDUCATION	10,602,850 22,710,119 7,693,508 9,859,515 453,500 678,000	10,602,850 22,710,119 7,693,508 9,859,515 453,500 678,000	.00 623,984.40 3,935,429.94 4,774,247.65 36,897.26 65,320.92	.00 .00 .00 .00 .00 .00	.00 .00 .00 .00 .00	10,602,850.00 22,086,134.60 3,758,078.06 5,085,267.35 416,602.74 612,679.08	.0% 2.7% 51.2% 48.4% 8.1% 9.6%
TOTAL DEBT SERVICE	51,997,492	51,997,492	9,435,880.17	.00	.00	42,561,611.83	18.1%
171 CAPITAL PROJECTS							
00000 NON-DEDICATED ACCOUNT 82310 OTHER DEBT SERV-COUNTY GOVT 91110 GENERAL ADMINISTRATION PROJEC 91120 ADMIN OF JUSTICE PROJECTS 91130 PUBLIC SAFETY PROJECTS 91140 PUBLIC HEALTH /WELFARE PROJEC 91150 SOCIAL/CULTURAL/REC PROJECTS 91190 OTHER GENERAL GOVT PROJECTS 91200 HIGHWAY & STREET CAP PROJECTS 91300 EDUCATION CAPITAL PROJECTS	$\begin{array}{r} 300,000\\0\\19,020,000\\750,000\\10,670,000\\1,500,000\\7,435,000\\3,500,000\end{array}$	300,000 0 55,377,404 26,357 1,784,511 3,383,495 11,231,191 1,535,675 12,599,363 99,609,441	64,534.10 221,807.56 20,597,832.51 26,356.54 496,940.66 807,677.97 79,418.16 33,990.23 322,813.79 52,595,619.15	.00 .00 5,011,804.07 .00 4,640.00 3,597.20 .00 .00 116,789.04 20,117,664.00	.00 .00 9,949,908.28 .00 264,217.04 1,085,751.99 183,568.76 .00 1,223,003.73 .00	235,465.90 -221,807.56 24,829,663.28 .00 1,023,353.53 1,490,064.78 10,968,204.39 1,501,684.77 11,053,545.06 47,013,821.85	21.5% 100.0% 55.2% 100.0% 42.7% 56.0% 2.3% 2.2% 12.3% 52.8% 47.3%
TOTAL CAPITAL PROJECTS	43,395,000	185,847,436	75,246,990.67	25,254,494.31	12,706,449.80	97,893,996.00	47.3%
266 WORKER'S COMPENSATION 51920 RISK MANAGEMENT 54110 SHERIFF'S DEPARTMENT 54210 JAIL 54410 EMERGENCY MANAGEMENT 55120 RABIES & ANIMAL CONTROL 55130 AMBULANCE SERVICE 55754 LANDFILL OPERATION/MAINTENANC 56500 LIBRARIES	626,290 0 0 0 0 0 0 0 0 0 0	700,479 0 0 0 0 0 0 0 0 0	168,876.59 14,791.46 36,128.28 5,873.31 1,249.85 16,130.67 4,535.21 503.90	35,282.15 1,871.26 19,203.29 130.09 81.00 .00 993.87 .00	82,788.71 .00 .00 .00 .00 .00 .00 .00	448,813.94 -14,791.46 -36,128.28 -5,873.31 -1,249.85 -16,130.67 -4,535.21 -503.90	35.9% 100.0% 100.0% 100.0% 100.0% 100.0% 100.0%



FOR 2023 06					JOURNAL DETA	L 2023 1 ТО	2023 6
	ORIGINAL APPROP	REVISED BUDGET	YTD EXPENDED	MTD EXPENDED	ENCUMBRANCES	AVAILABLE BUDGET	PCT USED
56700 PARKS & FAIR BOARDS 61000 ADMINISTRATION	0	0 0	642.54 83.70	.00 83.70	.00 .00	-642.54 -83.70	100.0% 100.0%
TOTAL WORKER'S COMPENSATION	626,290	700,479	248,815.51	57,645.36	82,788.71	368,875.02	47.3%
GRAND TOTAL	226,919,813	386,163,563	148,640,022.14	36,647,790.17	24,381,981.51 21	13,141,559.46	44.8%
**	* END OF REPO	RT - Generate	ed by Mariel Lo	pez-Gonzalez **			

1000000 DETATI 2023 1 TO 2023

		INVESTMENTS - NOVEMBER 2022 INTEREST R	EPORT						
						_			
FUND NAME	FUND	BANK NAME	INVESTMENT	INTEREST	TOTAL INVESTED	APY%	Previous	Maturity	INVESTMENT INFORMATION
	CODE						Rate	Date	
OUNTY GENERAL FUND	101	F&M BANK/TAX RECEIPTS	6,168,351.05	7,111.50	6,175,462.55	1.26			
OUNTY GENERAL FUND	101	PLANTERS BANK/TAX RECEIPTS	1,181,198.65	144.73	1,181,343.38	0.15			
OUNTY GENERAL FUND	101	CUMB. BK. & TRUST/TAX RECEIPTS	2,393,008.77	1,658.82	2,394,667.59	0.85			
OUNTY GENERAL FUND	101	PLANTERS BANK-OTHER CNTY GOVT CREDIT CARD ACCT	1,489,054.85	182.00	1,489,236,85	0.15			
LARKSVILLE MO. CO. PUBLIC LIBRARY	209	PLANTERS BANK - LIBRARY	161,264,56	19.57	161,284.13	0,15	0.00		
OUNTY GENERAL FUND	101	REGIONS-OPERATING	23,655,541.81	74,360.84	23,729,902,65	3.75	3.00		
MCSS GENERAL FUND	141	PLANTERS BANK-CMCSS CREDIT CARD	15,389.50	1.58	15,391.08	0.15			
I-COUNTY LANDFILL	207	LEGENDS BANK Business Reserve Money Market	12,806,982.59	4,094.24	12,811,076.83 49.921.89	3,45	2.95		
OUNTY GENERAL FUND	101		49,780.73	35,880.38	12,167,154.82	3.45	3.00		
DEBT SERVICE FUND	151	REGIONS BANK - CAPITAL PROJECTS REGIONS BANK - CAPITAL PROJECTS	778,039.40	35,880.38	778,039.40	3.75	3.00		
	171	REGIONS BANK - CAPITAL PROJECTS REGIONS BANK - GO PUBLIC IMPROVEMENT	2,789,255.21	7,752.51	2.797.007.72	3.75	3.00		
COUNTY GENERAL FUND	1/1	REGIONS BANK - GO POBLIC IMPROVEMENT	884,795.63	2,471.35	887,266.98	3,75			
-911	204	REGIONS BANK - E911	455,775,23	1,266.79	457,042.02	3.75	3,00		
	151	REGIONS BANK - DEBT SERVICE	228,487,24	635.06	229,122,30	3.75	3.00		
OUNTY GENERAL FUND	101	REGIONS BANK - UNEMPLOYMENT TRUST	122,560.76	340.65	122,901.41	3.75	3.00		
COUNTY GENERAL FUND	101	BAIRD / HILLIARD LYONS	10,399,400.98		10,399,400.98	2.07	1.95		
EBT SERVICE FUND	151	FRANKLIN SYNERGY	19,150,306.25	4,24	19,150,310,49	3.00	0.83	7/31/2024	Reinvested 8/2022 - 2 year Treasury Notes
COUNTY GENERAL FUND	101	REGIONS BANK - SHERIFF FEDERAL TREASURY	3,688.70	10.25	3,698,95	3.75	3.00		
	101	REGIONS BANK - SHERIFF FEDERAL JUSTICE	107,207,23	297.97	107.505.20	3.75	3,00		
COUNTY GENERAL FUND	171	REGIONS BANK - G.O. CAPITAL OUTLAY	2,942,715.71	8,179.04	2,950,894,75	3,75	3,00		
CAPITAL PROJECTS			2,413,320,79	6,707.63	2,420,028,42	3.75	3.00		
APITAL PROJECTS	171	REGIONS BANK - G.O BOND ANTICIPATION	11,979,797.77	2,870.81	11,982,668.58	0.50	0.00		
AX ACCOUNT	ALL	F& M BANK - TAX			15,026,009,84	3.75	3.00		
DEBT SERVICE FUND	151	REGIONS BANK - MPEC CONSTRUCTION	14,972,497.97	53,511.87		3.75	3.00		
EBT SERVICE FUND	151	REGIONS BANK - MPEC CAPITALIZED INTEREST	6,666,603,05	18,529.28	6,685,132.33				
MERICAN RESCUE PLAN	127	REGIONS BANK - AMERICAN RESCUE PLAN	28,578,410.66	79,431.35	28,657,642.01	3.75			
OUNTY GENERAL FUND	101	MULTI-BANK SECURITIES	142,670,502.90	114,529.28	142,785,032,18	2,37	2.31	Laddered	Blended Rate
ERIES 2022A CONTSTRUCTION FUND	101	REGIONS BANK - 2022A CONSTRUCTION FUND	78,685,340,01	218,699.47	78,904,039.48	3.75			
APITAL PROJECTS	171	REGIONS BANK - MPEC PARKING GARAGE	14,061,448.17	39,082.64	14,100,530.81	3.75	3.00		
COUNTY GENERAL FUND	101	F & M BANK - ICS	15,848,985.30	52,284.12	15,901,269.42	4.00	3.25		Opened 10/2022
	-	TOTALS	\$ 413,790,985.91	\$ 730,199.13	\$ 414,521,185.04				
				Kimberly	B. Wiggins, MBA Montgo	mery County	Trustee 12/3	0/22	

Clarksville/Montgomer	y County Sales Tax Distributio	n Monthly Comparison Report
-----------------------	--------------------------------	-----------------------------

City of Clarksville School Operations School Debt Service Total Monthly Sales Tax										
		of Clarksville		-				al Monthly Sales Tax		
FY 2007-2008 Totals	\$	11,068,305.39	\$	31,260,284.87	\$	2,902,417.86	\$	45,231,008.12		
FY 2008-2009 Totals	\$	11,282,434.89	\$	31,923,859.91	\$	2,964,819.92		46,171,114.72		
FY 2009-2010 Totals	\$	11,762,260.45	\$	33,293,704.75	\$	3,092,203.01		48,148,168.21		
FY 2010-2011 Totals	\$	12,160,832.28	\$	34,564,521.72	\$	3,212,146.92	\$	49,937,500.92		
FY 2011-2012 Totals	\$	14,489,406.12	\$	40,622,715.82	\$		\$	58,879,778.02		
FY 2012-2013 Totals	\$	13,594,753.04	\$	38,301,020.55	\$	3,554,853.25	\$	55,450,626.84		
FY 2013-2014 Totals	\$	13,814,065.84	\$	38,862,274.65	\$	3,606,181.55	\$	56,282,522.04		
FY 2014-2015 Totals	\$	14,467,222.96	\$	41,136,304.15	\$	3,823,093.99	\$	59,426,621.10		
FY 2015-2016 Totals	\$	16,056,308.82	\$	46,365,733.92	\$	155,485.95	\$	62,577,528.69		
FY 2016-2017 Totals	\$	16,672,053.56	\$	48,246,975.49	\$	166,878.05	\$	65,085,907.10		
FY 2017-2018 Totals	\$	17,637,260.05	\$	52,034,593.37	\$	228,877.29	\$	69,900,730.71		
FY 2018-2019 Totals	\$	19,073,787.26	\$	59,323,678.41	\$	408,095.19	\$	78,805,560.86		
FY 2019-2020 Totals	\$	20,425,080.37	\$	62,183,181.72	\$	366,306.13	\$	82,974,568.22		
FY 2020-2021 Totals	\$	23,436,271.61	\$	70,146,468.64	\$	366,580.31	\$	93,949,320.56		
FY 2021-2022 Totals	\$	26,620,794.06	\$	80,567,738.67	\$	673,217.93	\$	107,861,750.66		
č.										
FY 2022-23 by Month	City	of Clarksville	Scl	nool Operations	Scho	ol Debt Service	Tot	al Monthly Sales Tax		
FY 2022-23 by Month	City \$	of Clarksville 2,275,251.51	Sci \$	nool Operations 7,014,982.63	Scho \$	ol Debt Service 59,320.05	Tot \$	al Monthly Sales Tax 9,349,554.19		
-	-			-				-		
ylnr	\$	2,275,251.51	\$	7,014,982.63	\$	59,320.05	\$	9,349,554.19		
July August	\$ \$	2,275,251.51 2,150,495.16	\$ \$	7,014,982.63 6,641,152.57	\$ \$	59,320.05 67,035.31	\$ \$	9,349,554.19 8,858,683.04		
July August September	\$ \$ \$	2,275,251.51 2,150,495.16 2,257,777.77	\$ \$ \$	7,014,982.63 6,641,152.57 6,875,057.10	\$ \$ \$	59,320.05 67,035.31 55,411.28	\$ \$ \$	9,349,554.19 8,858,683.04 9,188,246.15		
July August September October	\$ \$ \$	2,275,251.51 2,150,495.16 2,257,777.77	\$ \$ \$	7,014,982.63 6,641,152.57 6,875,057.10	\$ \$ \$	59,320.05 67,035.31 55,411.28	\$ \$ \$	9,349,554.19 8,858,683.04 9,188,246.15		
July August September October November	\$ \$ \$	2,275,251.51 2,150,495.16 2,257,777.77	\$ \$ \$	7,014,982.63 6,641,152.57 6,875,057.10	\$ \$ \$	59,320.05 67,035.31 55,411.28	\$ \$ \$ \$ \$	9,349,554.19 8,858,683.04 9,188,246.15		
July August September October November December	\$ \$ \$	2,275,251.51 2,150,495.16 2,257,777.77	\$ \$ \$	7,014,982.63 6,641,152.57 6,875,057.10	\$ \$ \$	59,320.05 67,035.31 55,411.28	\$ \$ \$ \$ \$ \$ \$	9,349,554.19 8,858,683.04 9,188,246.15		
July August September October November December January	\$ \$ \$	2,275,251.51 2,150,495.16 2,257,777.77	\$ \$ \$	7,014,982.63 6,641,152.57 6,875,057.10	\$ \$ \$	59,320.05 67,035.31 55,411.28	\$ \$ \$ \$ \$ \$ \$ \$ \$ \$ \$	9,349,554.19 8,858,683.04 9,188,246.15		
July August September October November December January February	\$ \$ \$	2,275,251.51 2,150,495.16 2,257,777.77	\$ \$ \$	7,014,982.63 6,641,152.57 6,875,057.10	\$ \$ \$	59,320.05 67,035.31 55,411.28	\$ \$ \$ \$ \$ \$ \$ \$ \$ \$ \$ \$ \$ \$ \$ \$ \$ \$ \$	9,349,554.19 8,858,683.04 9,188,246.15		
July August September October November December January February March April	\$ \$ \$	2,275,251.51 2,150,495.16 2,257,777.77	\$ \$ \$	7,014,982.63 6,641,152.57 6,875,057.10	\$ \$ \$	59,320.05 67,035.31 55,411.28	\$ \$ \$ \$ \$ \$ \$ \$ \$ \$	9,349,554.19 8,858,683.04 9,188,246.15		
July August September October November December January February March	\$ \$ \$	2,275,251.51 2,150,495.16 2,257,777.77	\$ \$ \$	7,014,982.63 6,641,152.57 6,875,057.10	\$ \$ \$	59,320.05 67,035.31 55,411.28	\$ \$ \$ \$ \$ \$ \$ \$ \$ \$ \$	9,349,554.19 8,858,683.04 9,188,246.15		
July August September October November December January February March April May	\$ \$ \$	2,275,251.51 2,150,495.16 2,257,777.77	\$ \$ \$	7,014,982.63 6,641,152.57 6,875,057.10	\$ \$ \$	59,320.05 67,035.31 55,411.28	\$ \$ \$ \$ \$ \$ \$ \$ \$ \$ \$ \$	9,349,554.19 8,858,683.04 9,188,246.15		

					CLARK	SVILLE-MONTGOM	ERY COUNTY							
						X COLLECTIONS COM								
	2007-3	2008 1	2008-200	9	2009-2010	2010-2011	2011-2012	2012-2013	2013-2014	2014-2015	2015-2016	2016-2017		
Juty	\$ 3.85	51.625.57	\$ 3,807	908.75	\$ 3,944,322.43	\$ 3,973,449.15	\$ 4,368,524.95	\$ 4,969,328.68	\$ 4,610,593.54	\$ 4,852,678.91	\$ 5,168,417.10	\$ 5,108,887.39		
August	\$ 4.04	18,062.83	\$ 3,969,	101,90	\$ 4,155,944.24	\$ 4,485,348.58	\$ 4,365,279,31	\$ 4,770,982.11	\$ 4,742,043.02	\$ 5,021,678,21	\$ 5,207,421,78	\$ 5,488,585,29		
September	\$ 3,69	97,338.74	\$ 3,591,	425.40	\$ 3,765,577.37	\$ 4,044,918.09	\$ 4,687,426.40	\$ 4,458,831,11	\$ 4,419,749,47	\$ 4,702,911,95		\$ 5,168,524,78		
October (August Coll.)	\$ 3,81	13,108.63	\$ 3,666	373,38	\$ 3,836,157.44	\$ 3,971,998,55	\$ 5,337,736.53	\$ 4,615,095.98	\$ 4,466,644.01	\$ 4,728,833,37	\$ 4,864,832.93		Sales Tax Holiday 8/5-7/2011, 8/3-5/2012,	8/2-4/2013, B/1-3/2014
November	\$ 3,90	00,630,43	\$ 3,614.	756.11	\$ 3,824,985.82	\$ 3,943,598.18	\$ 5,120,107.11	\$ 4,634,486.72	\$ 4,613,925.43	\$ 4,903,526.36	\$ 5,121,809.98	\$ 5,382,914.73		
December	\$ 3,47	76,063.68	\$ 3,479,	758.37	\$ 3,746,233.68	\$ 3,865,625.08	\$ 4,668,853.03	\$ 4,330,938,36	\$ 4,538,509.17	\$ 4,800,598.96	\$ 4,805,275.18	\$ 5,035,853.77		
January	\$ 3,78	32,928.31	\$ 3,911,	901.46	\$ 3,918,328,61	\$ 3,978,924.86	\$ 4,935,179.84	\$ 4,575,580.98	\$ 4,681,693,42	\$ 5,011,973.14	\$ 5,151,710.36	\$ 5,319,404.23	in the second	
February	\$ 4,75	92,942.94	\$ 4,984.	794.05	\$ 5,220,113.70	\$ 5,316,606.81	\$ 6,261,020.97	\$ 5,624,805.48	\$ 5,928,617.84	\$ 6,595,642.59	\$ 6,735,732.88	\$ 7,131,134.54	December (actual collection month) Typical Ye	arly High Sales Tax Collection Month
March	\$ 3,12	58,680.40	\$ 3,529,	385.22	\$ 3,579,055.71	\$ 3,519,094.43	\$ 4,247,079,33	\$ 3,885,858.93	\$ 4,043,956.23	\$ 4,367,324.16	\$ 4,503,712.84	\$ 4,734,698.38		
April	\$ 3,3	51,393.11	\$ 3,738	282.75	\$ 3,801,787.78	\$ 3,944,756.92			\$ 4,580,279.94	\$ 4,341,404.11	\$ 4,911,278.37	\$ 4,594,902,21		
May	\$ 3,81	14,407.26	5 4.044	427.55	\$ 4,305,544.93	\$ 4,527,749.91		\$ 4,751,487.50	\$ 4,933,619,42	\$ 5,157,153,72	\$ 5,522,250,32	\$ 5,755,448.68		
June	\$ 3,54	43,826.22	\$ 3,833	299.78	\$ 4,050,116.50	\$ 4,365,430.36	- Income - I	\$ 4,546,342.21	\$ 4,722,890,55	\$ 4,942,895.62	\$ 5,182,876,37		Sales Tax Holiday April 25-27, 2008	
TOTAL	\$ 45,23	31,008.12	\$ 46,171.	114.72	\$ 48,148,168.21	\$ 49,937,500.92		\$ 55,450,626.84	\$ 56,282,522.04	\$ 59,426,621.10	\$ 62,355,894.89	\$ 64,410,409.69		
Increase/Decrease	(\$52	25,338.19)	\$940,106.	50	\$ 1,977,053,49	\$ 1,789,332.71	\$ 8,942,277.10	(\$3,429,151.18)	\$ 831,895.20	\$ 3,144,099.06	\$ 2,929,273.79	\$ 2,054,514.80		
MONTH	2017-2018		2018-2019	-	2019-2020	2020-2021	2021-2022	2022-2023	2023-2024	2024-2025	2025-2026	2026-2027		
July		93.532.25		326.70		\$ 7,463,613,69		\$ 9.802,378.64						
August		79.437.81	-	117.82	\$ 6,720,676.29			\$ 9,797,993.70						
September		86.830.74	\$ 5,896.		\$ 6,460,370,74	and and a second se		\$ 9,349,554.19						
October		08.674.32	\$ 6,354.		\$ 6,395,967,83			\$ 8,858,683,04						
November		30,063.05	\$ 6,164.		\$ 6,395,604.71	\$ 7,168,367.05	\$ 8,365,163.70	\$ 9,188,246.15						
December		08,782,14	\$ 6,530	750_49	\$ 6,384,366.08	\$ 7.393,332.27	\$ 8,570,042.79	\$ 9,381,236.53						
January	\$ 5,7	35,987,66	\$ 6,387.	448.34	\$ 6,800,428.76	\$ 7,637,987.96	\$ 9,259,650.78							
February	\$ 7,5	19,440.21	\$ 9,137,	199.69	\$ 10,549,656.26	\$ 9,869,277.73	\$ 10,701,832.46						December (actual collection month) Typical Ye	early High Sales Tax Collection Month
March	\$ 4,9	43,127.78	\$ 5,562.	368.10	\$ 5,800,973.91	\$ 7,461,758,93	\$ 7,918,282,14							
April	\$ 5,20	60,194.37	\$ 5,605,	081.09	\$ 6,028,266,10	\$ 5,902,061.34								
May	\$ 6,2	63,155.39		982.72	\$ 6,690,623,37									
June		69,030.53		484.42	\$ 6,493,692.03									
Total		98,256.25	\$ 77,557.		\$ 81,622,995.28	\$ 92,126,933,51			s -	\$ -	\$	\$		
Increase/(Decrease)		87,846.56		703.64	\$ 4,065,035,39	\$ 10,503,938.23	\$ 12,931,450,29							
Kimberly B. Wiggins, Mo	ntgomery	County	Trustee, Jan	uary 0	6, 2022	-		FISCAL YEAR		sville/Montgomery Co	unty Sales Tax Revenue			
			L					2007-2008	EVENT	Lausiaa Orisis/Dephis	I	l ales Decline/'The Big Un'	l	
Dec 2007-The Worst Recessio				Marelet	and the Endoral Courses	ent Officials		2007-2008	Operation Enduring F		Igrotock warkountelest h	tites becaute the big on	1	
June, 2009-"Official" Ending of the October, 2010-"This is the Slower											Chap 11. Merrill bought by	BofA, AIG loaned \$85bill.	By Fed. Reserve	
Citaber, 2010- This is the Slowe First Quarter, 2011-4/48 13/11 V	NE Leoller t	ho US Econ	ry in the USA	ible Shr	inking Recoverd'-The LIC I	conomy appears to have	I arown by little more than 1					Long / ale rounds coubin	1	
It is no coincidence that bank ca	minns have	heen retrea	tion as well. In	lation/St	tanflation in the 3 months	ending Feb. 2011, was n	unning at an annualized fa	te of 5.6% and does n	ot come close to compe	ensating Investors wit	h their current low interes	t rate of 00%- 25%		
WSJ-"Great Symbolic Blow" 8	5/11_Americ	ca Gets Do	wngraded from	AAA+ f	o AA+ by Standard & Poo	re-now 16 countries in the	world have a better credit	t rating than the U.S.A			1			
Jan. 2013-THE NEW YORK TIM	ES Matthew	Bishop "Th	e latest green s	noots of	recovery in the Unites Stat	es already show signs of t	urning brown." Paul Krugn	nan "Without a radical	change in economic p	olicy in both the Unite	s States and Europe,			
Solution of the little for the former for	a mattrict				prolonged depression, per									
Jan. 14, 2013 Hemlock Semicon	ductor LLC (						For Calendar Year 2013							
October 14, 2013, Hankook T					obs and build an \$600m	illion manufacturing fa	ility in Clarksville/Mont	gomery County						
													41	
December 16, 2014-Fort Camp	bell uncerte	ainty and He	mlock to close	perman	ently. Leaf Chronicle	WSJ 3/21/2018 Fed Se	e Growth Ahead in Ecor	nomythe Fed Fu	nds Rate was raised	from 1.50%-1.75%	and the Feds penciled	in 2 more rate increases	this year.	